

Area: 595.96ft ^2 Perimeter: 100.35ft Volume = 20854 US gallons

## NOTES:

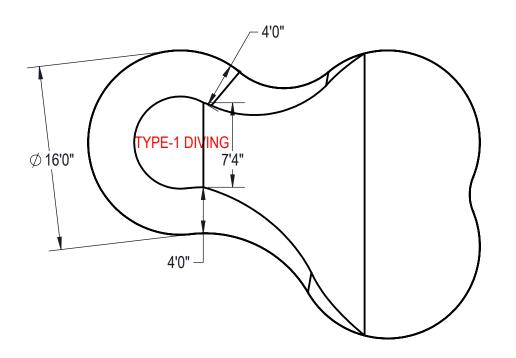
- THESE ARE FINISHED DIMENSIONS READY FOR THE LINER.
- 2. DIMENSIONS ARE FROM INSIDE POOL PANELS.
- ROPE AND FLOAT ASSEMBLY SHOULD BE INSTALLED IN ACCORDANCE WITH CURRENT ANSI/ASPS/ICC REGULATIONS
- HYDRA LINER TRACK FOR STEPS IS INSTALLED WITH THE BARB FACING THE RISER WALL ON THE STEP.

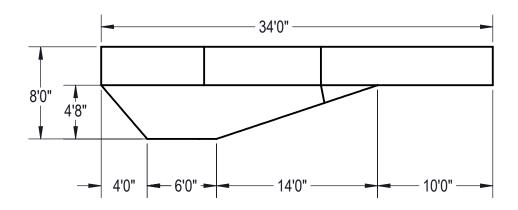
## **EXCAVATION NOTES:**

- 5. ROUGH EXCAVATION SHOULD BE 2" DEEPER IN EACH INSTANCE.
- 6. SOIL TO HAVE MINIMUM BEARING CAPACITY OF 1500 PSF.
- 7. LOCATE TOP OF POOL AT LEAST 6" ABOVE THE SURROUNDING LAND ELEVATION.
- 8. SEE "OVER DIG DETAIL" FOR EXCAVATION AROUND POOL.
- 9. FILL VOIDS UNDER BASE OF PANELS AND TAMP WELL.
- 10. BACK FILL WITH NON-EXPANSIVE MATERIAL.
- 11. FOLLOW ALL CURRENT ANSI / APSP / ICC GUIDELINES FOR RESIDENTIAL POOLS

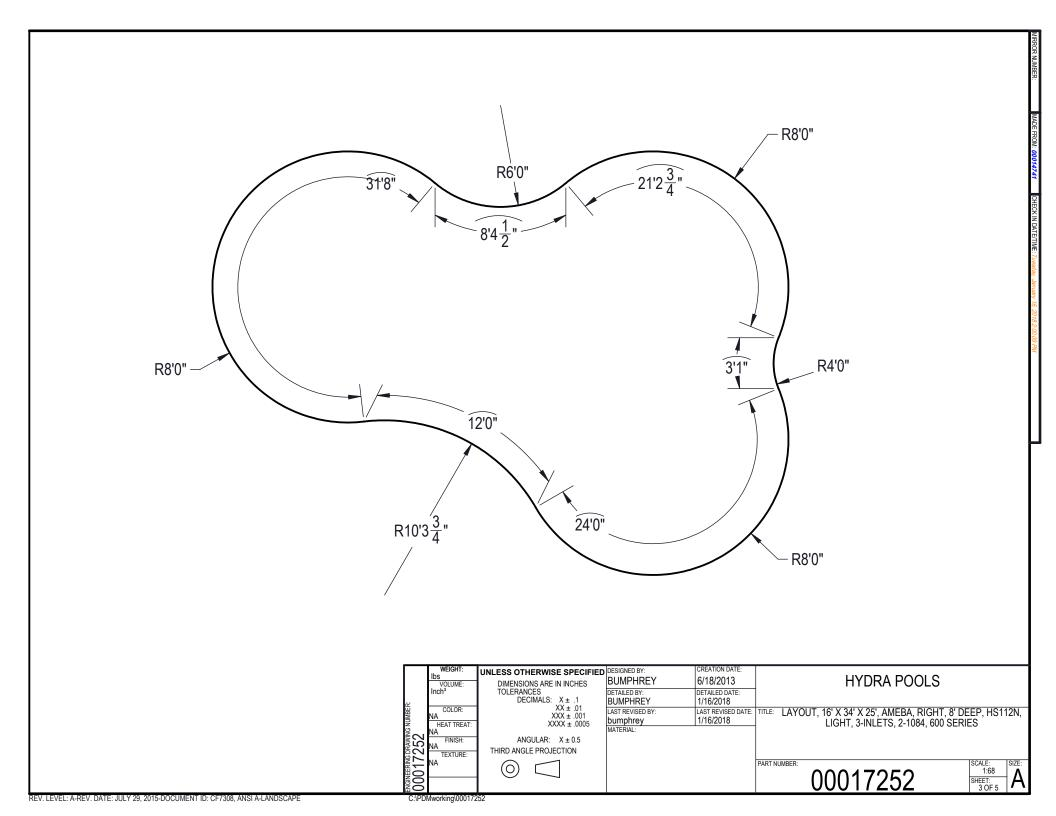
## IMPORTANT NOTES:

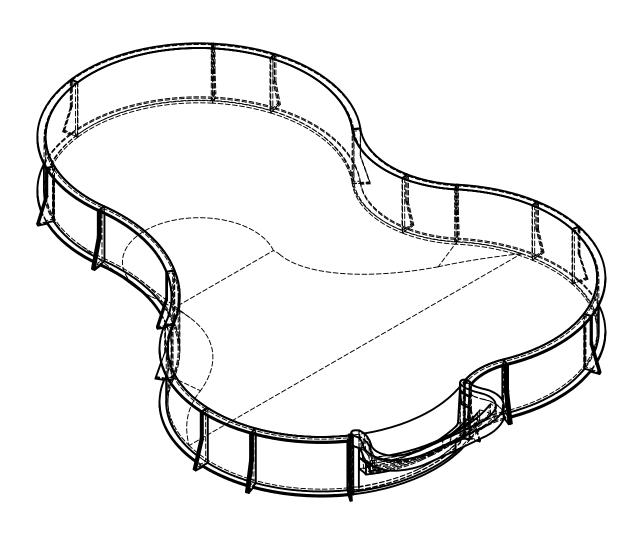
THIS DOCUMENT IS FOR ILLUSTRATIVE PURPOSES ONLY. THE DEALER OR CONTRACTOR WHO SELLS OR INSTALLS YOUR POOL IS AN INDEPENDENT CONTRACTOR AND IS NOT AN AGENT OF THE MANUFACTURER. THE CONSTRUCTION METHODS ILLUSTRATED HERE ARE SUGGESTIONS AND APPLY ONLY TO NORMAL GROUND CONDITIONS. THERE MAY BE ADDITIONAL PRECAUTIONS AND/OR METHODS OF CONSTRUCTION. PROPER INSTALLATION IS THE RESPONSIBILITY OF THE DEALER/BUILDER/CONTRACTOR.





//BER:	WEIGHT:  Ibs   VOLUME:  Inch³     COLOR:	TOLERANCES  DECIMALS: X ± .1  XX ± .01  XXX + .001	BUMPHREY DETAILED BY: BUMPHREY LAST REVISED BY:	CREATION DATE: 6/18/2013 DETAILED DATE: 1/16/2018 LAST REVISED DATE:	HYDRA POOLS  TITLE: LAYOUT, 16' X 34' X 25', AMEBA, RIGHT, 8' DEEP, HS112N,
ENGINEERING DRAWING NUMBER: 00017252	HEAT TREAT: NA FINISH: NA TEXTURE:	XXXX ± .0005	MATERIAL:	1/16/2018	LIGHT, 3-INLETS, 2-1084, 600 SERIES
	NA  Mworking\000172				Part number: 00017252   Scale   1:192   SIZE: 1:192   SIZE





	WEIGHT: lbs VOLUME:	UNLESS OTHERWISE SPECIFIED DIMENSIONS ARE IN INCHES	DESIGNED BY: BUMPHREY	6/18/2013	HYDRA POOLS
ć.	Inch <sup>3</sup>	TOLERANCES DECIMALS: X ± .1	DETAILED BY: BUMPHREY	DETAILED DATE: 1/16/2018	111510(1 0020
NUMBER:	COLOR: NA HEAT TREAT:	XXX ± .001 XXXX ± .0005	LAST REVISED BY: bumphrey	LAST REVISED DATE: 1/16/2018	TITLE: LAYOUT, 16' X 34' X 25', AMEBA, RIGHT, 8' DEEP, HS112N, LIGHT, 3-INLETS, 2-1084, 600 SERIES
RAWING	NA FINISH: NA	ANGULAR: X ± 0.5 THIRD ANGLE PROJECTION	MATERIAL:		
IGINEERING DE	TEXTURE: NA	THIRD ANGLE PROJECTION			PART NUMBER: SCALE: SIZE: 1:60
ENGINE 000					00017252 SHEET: A
C:\PDI	Mworking\000172	52			

