

NOTES:

- 1. THESE ARE FINISHED DIMENSIONS READY FOR THE LINER.
- 2. DIMENSIONS ARE FROM INSIDE POOL PANELS.
- ROPE AND FLOAT ASSEMBLY SHOULD BE INSTALLED IN ACCORDANCE WITH CURRENT ANSI/ASPS/ICC REGULATIONS
- HYDRA LINER TRACK FOR STEPS IS INSTALLED WITH THE BARB FACING THE RISER WALL ON THE STEP.

EXCAVATION NOTES:

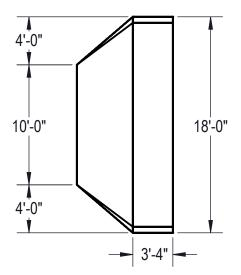
- ROUGH EXCAVATION SHOULD BE 2" DEEPER IN EACH INSTANCE.
- SOIL TO HAVE MINIMUM BEARING CAPACITY OF 1500 PSF.
- 7. LOCATE TOP OF POOL AT LEAST 6" ABOVE THE SURROUNDING LAND ELEVATION.
- 8. SEE "OVER DIG DETAIL" FOR EXCAVATION AROUND POOL.
- 9. FILL VOIDS UNDER BASE OF PANELS AND TAMP WELL.
- 10. BACK FILL WITH NON-EXPANSIVE MATERIAL.
- 11. FOLLOW ALL CURRENT ANSI / APSP / ICC GUIDELINES FOR RESIDENTIAL POOLS

IMPORTANT NOTES:

THIS DOCUMENT IS FOR ILLUSTRATIVE PURPOSES ONLY. THE DEALER OR CONTRACTOR WHO SELLS OR INSTALLS YOUR POOL IS AN INDEPENDENT CONTRACTOR AND IS NOT AN AGENT OF THE MANUFACTURER. THE CONSTRUCTION METHODS ILLUSTRATED HERE ARE SUGGESTIONS AND APPLY ONLY TO NORMAL GROUND CONDITIONS. THERE MAY BE ADDITIONAL PRECAUTIONS AND/OR METHODS OF CONSTRUCTION. PROPER INSTALLATION IS THE RESPONSIBILITY OF THE DEALER/BUILDER/CONTRACTOR.

| ITEM | FILE NAME | DESCRIPTION | CUSTOMER DRAWING # | VENDOR PART# | QTY |
|------|-----------------|---|-----------------------|-----------------|-----|
| 1 | BOLT, PACK | BOLT, FLANGE, 3/8-16 X 1", PACK (50) | HPS1916 | HPS1916 | 5 |
| 2 | SBRACE | BRACE, FOLD OVER WITH TURNBUCKLE, STEEL, HPSFOB | HPSFOB | HPSFOB | 20 |
| 3 | PANEL, STRAIGHT | PANEL, 4' LONG, 700 SERIES | HPSE104P | 00002723 | 1 |
| 4 | PANEL, STRAIGHT | PANEL, 4' LONG, INLET, 700 SERIES | HPSE104I | 00006739 | 1 |
| 5 | PANEL, STRAIGHT | PANEL, 5' LONG, 700 SERIES | HPSE105P | 00002742 | 4 |
| 6 | PANEL, STRAIGHT | PANEL, 8' LONG, 1084, 700 SERIES | HPSE10884 | 00004966 | 2 |
| 7 | PANEL, STRAIGHT | PANEL, 8' LONG, 700 SERIES | HPSE108P | 00004961 | 4 |
| 8 | PANEL, STRAIGHT | PANEL, 8' LONG, INLET, 700 SERIES | HPSE108I | 00004969 | 2 |
| 9 | PANEL, STRAIGHT | PANEL, 8' LONG, LIGHT, 700 SERIES | HPSE108L | 00004962 | 1 |
| 10 | HS110N | STEP, 8', TWIN SEAT, 4 TREAD | HS110N | HS110N | 1 |
| 11 | PANEL, WEDGE | WEDGE, 2 1/2" X 2 1/2" X 90° | HPSD6CA | 00003541 | 4 |

| 1 1 | WEIGHT: 369599.7 lbs VOLUME: | UNLESS OTHERWISE SPECIFIED DIMENSIONS ARE IN INCHES | DESIGNED BY: BUMPHREY | 4/2/2013 | HYDRA POOLS |
|-----------------------|------------------------------------|---|------------------------------|---------------------------|--|
| | Inch ³ | TOLERANCES DECIMALS: X ± .1 | DETAILED BY: BUMPHREY | DETAILED DATE: 12/15/2017 | |
| NUMBE | COLOR: HEAT TREAT: | XX ± .01 XXX ± .001 XXXX ± .0005 | LAST REVISED BY: bumphrey | 12/15/2017 | HS110N, LIGHT, 2-1084, 3-INLET, 700 SERIES |
| ENGINEERING DRAWING N | PINISH: | ANGULAR: X ± 0.5 | MATERIAL: | | |
| 왕 (| TEXTURE: | THIRD ANGLE PROJECTION | | | |
| NEERIN | | \bigcirc | | | $\begin{array}{c} \text{PART NUMBER:} \\ \text{OOO16973} \end{array} \hspace{0.5cm} \stackrel{\text{SCALE:}}{\overset{\text{SIZE:}}{\text{SHEET:}}} \overset{\text{SIZE:}}{A}$ |
| SENG | 3 | | | | 00010973 STEEL: 10F4 A |
| C:\ | DMworking\000169 | 973 | | | |



Area: 647.79ft ^2 Perimeter: 107.14ft Volume = 23901 US gallons

NOTES:

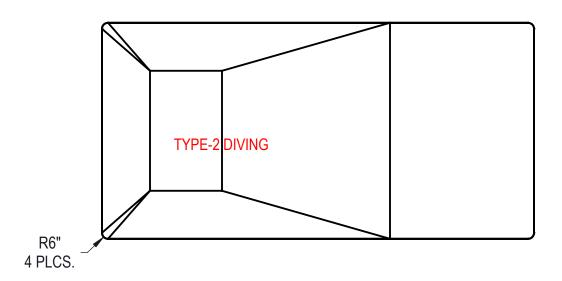
- THESE ARE FINISHED DIMENSIONS READY FOR THE LINER.
- 2. DIMENSIONS ARE FROM INSIDE POOL PANELS.
- ROPE AND FLOAT ASSEMBLY SHOULD BE INSTALLED IN ACCORDANCE WITH CURRENT ANSI/ASPS/ICC REGULATIONS
- 4. HYDRA LINER TRACK FOR STEPS IS INSTALLED WITH THE BARB FACING THE RISER WALL ON THE STEP.

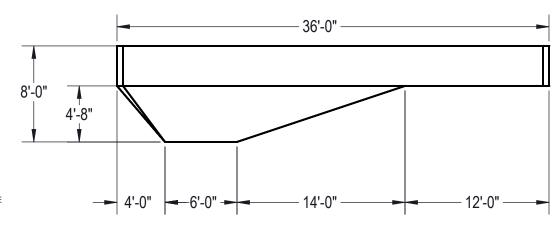
EXCAVATION NOTES:


- ROUGH EXCAVATION SHOULD BE 2" DEEPER IN EACH INSTANCE.
- SOIL TO HAVE MINIMUM BEARING CAPACITY OF 1500 PSF.
- LOCATE TOP OF POOL AT LEAST 6" ABOVE THE SURROUNDING LAND ELEVATION.
- SEE "OVER DIG DETAIL" FOR EXCAVATION AROUND POOL.
- FILL VOIDS UNDER BASE OF PANELS AND TAMP WELL.
- BACK FILL WITH NON-EXPANSIVE MATERIAL.
- 11. FOLLOW ALL CURRENT ANSI / APSP / ICC GUIDELINES FOR RESIDENTIAL POOLS

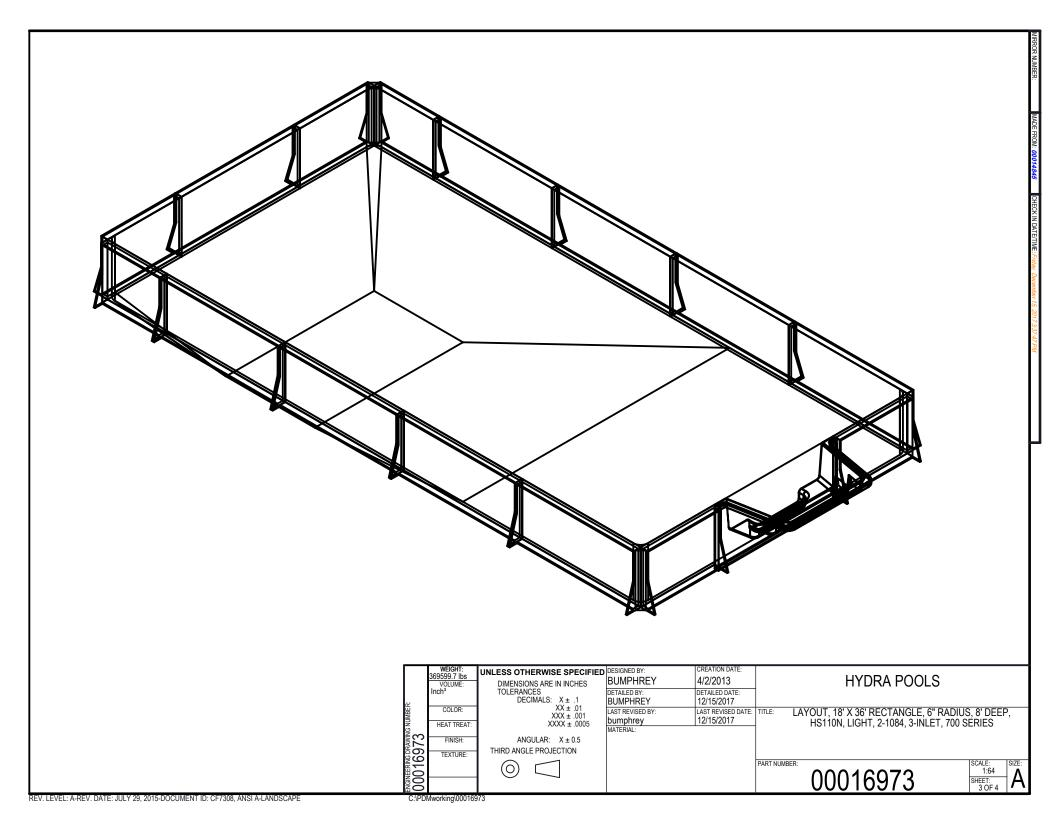
IMPORTANT NOTES:

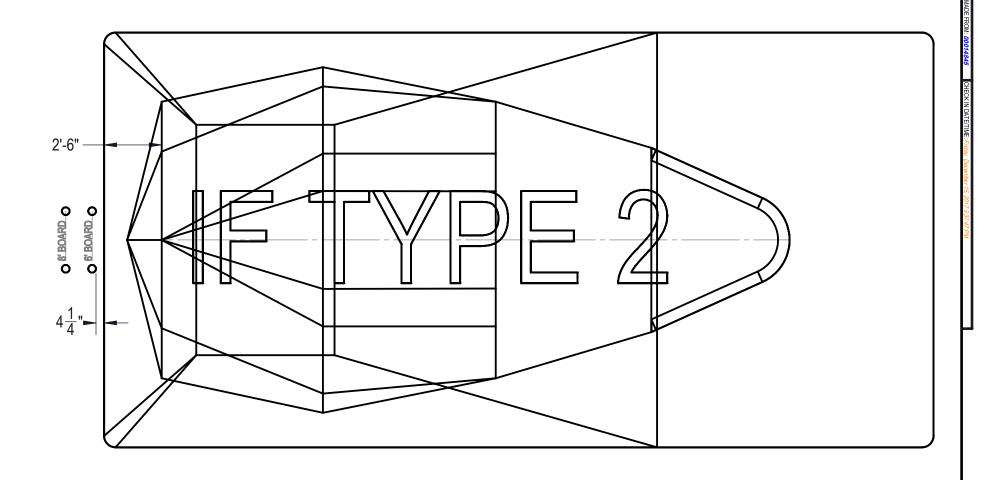
THIS DOCUMENT IS FOR ILLUSTRATIVE PURPOSES ONLY. THE DEALER OR CONTRACTOR WHO SELLS OR INSTALLS YOUR POOL IS AN INDEPENDENT CONTRACTOR AND IS NOT AN AGENT OF THE MANUFACTURER. THE CONSTRUCTION METHODS ILLUSTRATED HERE ARE SUGGESTIONS AND APPLY ONLY TO NORMAL GROUND CONDITIONS. THERE MAY BE ADDITIONAL PRECAUTIONS AND/OR METHODS OF CONSTRUCTION. PROPER INSTALLATION IS THE RESPONSIBILITY OF THE DEALER/BUILDER/CONTRACTOR.











| | VOLUME: | UNLESS OTHERWISE SPECIFIED DIMENSIONS ARE IN INCHES | DEGIGIAED DT. | 4/2/2013 | HYDRA POOLS | |
|------------------------------------|------------------------|---|--------------------------|-------------------------------|---|--|
| άć | Inch ³ | | DETAILED BY: BUMPHREY | DETAILED DATE: 12/15/2017 | | |
| | COLOR: HEAT TREAT: | XXX ± .001 XXXX + .0005 | bumphrey | LAST REVISED DATE: 12/15/2017 | TITLE: LAYOUT, 18' X 36' RECTANGLE, 6" RADIUS, 8' DEEP, HS110N, LIGHT, 2-1084, 3-INLET, 700 SERIES | |
| AWING 73 | FINISH: | ANGULAR: X ± 0.5 | MATERIAL: | | | |
| NG DR | TEXTURE: | THIRD ANGLE PROJECTION | | | PART NUMBER: SCALE: SIZE: | |
| ENGINEERING DRAWING NUMBE 00016973 | | | | | 00016973 SHEET: 4 OF 4 | |
| C:\PDI | C:\PDMworking\00016973 | | | | | |