

NOTES:

- 1. THESE ARE FINISHED DIMENSIONS READY FOR THE LINER.
- DIMENSIONS ARE FROM INSIDE POOL PANELS.
- ROPE AND FLOAT ASSEMBLY SHOULD BE INSTALLED IN ACCORDANCE WITH CURRENT ANSI/ASPS/ICC REGULATIONS
- HYDRA LINER TRACK FOR STEPS IS INSTALLED WITH THE BARB FACING THE RISER WALL ON THE STEP.

EXCAVATION NOTES:

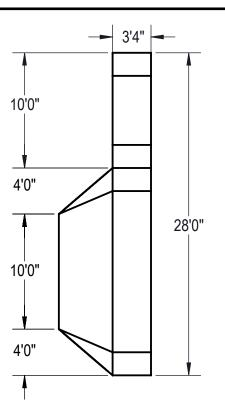
- 5. ROUGH EXCAVATION SHOULD BE 2" DEEPER IN EACH INSTANCE.
- SOIL TO HAVE MINIMUM BEARING CAPACITY OF 1500 PSF.
- LOCATE TOP OF POOL AT LEAST 6" ABOVE THE SURROUNDING LAND ELEVATION.
- SEE "OVER DIG DETAIL" FOR EXCAVATION AROUND POOL.
- FILL VOIDS UNDER BASE OF PANELS AND TAMP WELL.
- 10. BACK FILL WITH NON-EXPANSIVE MATERIAL.
- 11. FOLLOW ALL CURRENT ANSI / APSP / ICC GUIDELINES FOR RESIDENTIAL POOLS

IMPORTANT NOTES:

THIS DOCUMENT IS FOR ILLUSTRATIVE PURPOSES ONLY. THE DEALER OR CONTRACTOR WHO SELLS OR INSTALLS YOUR POOL IS AN INDEPENDENT CONTRACTOR AND IS NOT AN AGENT OF THE MANUFACTURER. THE CONSTRUCTION METHODS ILLUSTRATED HERE ARE SUGGESTIONS AND APPLY ONLY TO NORMAL GROUND CONDITIONS. THERE MAY BE ADDITIONAL PRECAUTIONS AND/OR METHODS OF CONSTRUCTION. PROPER INSTALLATION IS THE RESPONSIBILITY OF THE DEALER/IBUILDER/CONTRACTOR.

ITEM	==	DESCRIPTION CUSTOMER DRAWING #		VENDOR PART#	QTY.
1	BOLT, PACK	BOLT, FLANGE, 3/8-16 X 1", PACK (50)	HPS1916	HPS1916	6
2	SBRACE	BRACE, FOLD OVER WITH TURNBUCKLE, STEEL, HPSFOB	HPSFOB	HPSFOB	24
3	PANEL, RADIUS	PANEL, 2' RADIUS, 3-2" LONG, 600 SERIES	HPSD2R	00000287	5
4	PANEL, RR	PANEL, 2' REVERSE RADIUS, 3'-1 3\4" LONG, 600 SERIES	HPSD2RR	00000288	1
5	PANEL, STRAIGHT	PANEL, 3' LONG, 600 SERIES	HPSD103P	00000643	4
6	PANEL, STRAIGHT	PANEL, 6' LONG, 600 SERIES	HPSD106P	00000676	2
7	PANEL, STRAIGHT	PANEL, 7' LONG, 600 SERIES	HPSCS8	0010126	2
8	PANEL, STRAIGHT	PANEL, 8' LONG, 1084, 600 SERIES	HPSD10884	00002006	2
9	PANEL, STRAIGHT	PANEL, 8' LONG, 600 SERIES	HPSD108P	00000687	3
10	PANEL, STRAIGHT	PANEL, 8' LONG, INLET, 600 SERIES	HPSD108I	00000699	3
11	PANEL, STRAIGHT	PANEL, 8' LONG, LIGHT, 600 SERIES	HPSD108L	00000701	1
12	HS110N	STEP, 8', TWIN SEAT, 4 TREAD	HS110N	HS110N	1

_			11011011	OTEL , O, ITTIIT C	52711, 1 1112/12	11011011	11011011
1 1	WEIGHT: lbs VOLUME:	UNLESS OTHERWISE SPECIFIED DIMENSIONS ARE IN INCHES	DESIGNED BY: BUMPHREY	6/27/2013	HYDRA	POOLS	
	100	TOLERANCES DECIMALS: X ± .1 XX ± .01	DETAILED BY: RSANVICENTE	DETAILED DATE: 1/23/2018			
NUMBE	COLOR: NA HEAT TREAT:	XXX ± .001 XXXX ± .0005	LAST REVISED BY: hyeng MATERIAL:	LAST REVISED DATE: 1/23/2018	TITLE: LAYOUT, 18' X 43' X 28', TRU HS110N, LIGHT, 3- IN		
RAWING 350	NA FINISH: NA	ANGULAR: X±0.5	MATERIAL:				
		THIRD ANGLE PROJECTION			PART NUMBER:		SCALE: SIZE:
000173					000173	<u>50</u>	SHEET: 1 OF 4
C:\PD	MWorking\00017	350			•		



Area: 950.57ft ^2 Perimeter: 136.85ft

Volume = 30944 US gallons

NOTES:

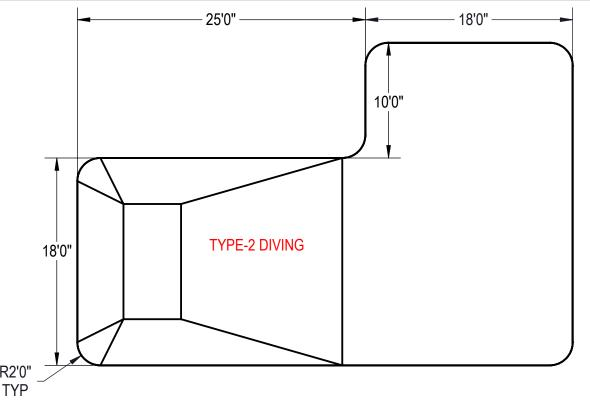
- 1. THESE ARE FINISHED DIMENSIONS READY FOR THE LINER.
- DIMENSIONS ARE FROM INSIDE POOL PANELS.
- 3. ROPE AND FLOAT ASSEMBLY SHOULD BE INSTALLED IN ACCORDANCE WITH CURRENT ANSI/ASPS/ICC REGULATIONS
- HYDRA LINER TRACK FOR STEPS IS INSTALLED WITH THE BARB FACING THE RISER WALL ON THE STEP.

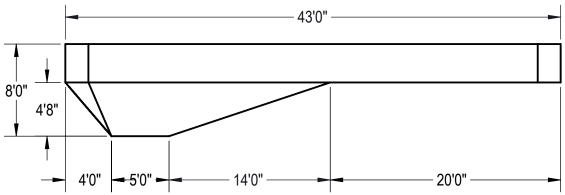
EXCAVATION NOTES:

- ROUGH EXCAVATION SHOULD BE 2" DEEPER IN EACH INSTANCE.
- SOIL TO HAVE MINIMUM BEARING CAPACITY OF 1500 PSF.
- LOCATE TOP OF POOL AT LEAST 6" ABOVE THE SURROUNDING LAND ELEVATION.
- SEE "OVER DIG DETAIL" FOR EXCAVATION AROUND POOL.
- 9. FILL VOIDS UNDER BASE OF PANELS AND TAMP WELL.
- 10. BACK FILL WITH NON-EXPANSIVE MATERIAL.
- 11. FOLLOW ALL CURRENT ANSI / APSP / ICC GUIDELINES FOR RESIDENTIAL POOLS

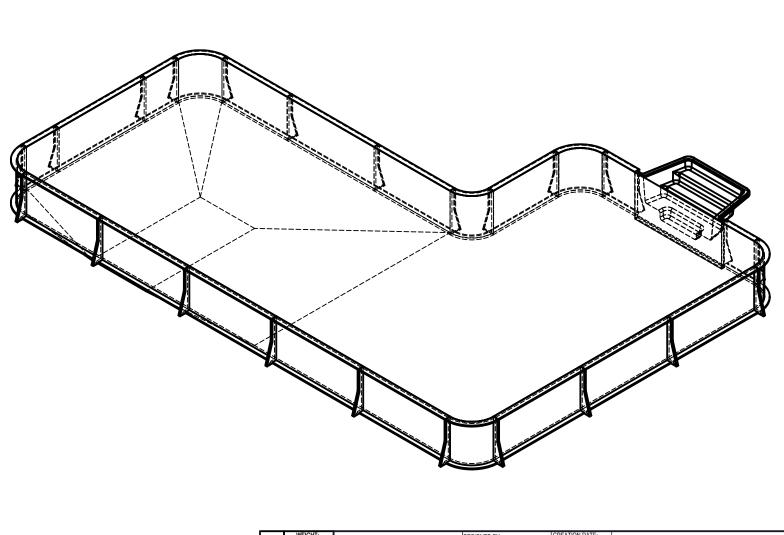
IMPORTANT NOTES:

THIS DOCUMENT IS FOR ILLUSTRATIVE PURPOSES ONLY. THE DEALER OR CONTRACTOR WHO SELLS OR INSTALLS YOUR POOL IS AN INDEPENDENT CONTRACTOR AND IS NOT AN AGENT OF THE MANUFACTURER. THE CONSTRUCTION METHODS ILLUSTRATED HERE ARE SUGGESTIONS AND APPLY ONLY TO NORMAL GROUND CONDITIONS. THERE MAY BE ADDITIONAL PRECAUTIONS AND/OR METHODS OF CONSTRUCTION. PROPER INSTALLATION IS THE RESPONSIBILITY OF THE DEALER/BUILDER/CONTRACTOR.





	WEIGHT: Ibs VOLUME:	DIMENSIONS AILE IN INCITES	BUMPHREY	6/27/2013	HYDRA POOLS
E.	Inch ³	VY ± 01	DETAILED BY: RSANVICENTE	DETAILED DATE: 1/23/2018	THE LAVOUT 40LY 40LY 00L TRUE L DIQUIT OLDADILIO OLDEED
G NUMBI	NA HEAT TREAT:	XXX ± .001 XXXX ± .0005	LAST REVISED BY: hyeng MATERIAL:	1/23/2018	TITLE: LAYOUT, 18' X 43' X 28', TRUE L, RIGHT, 2' RADIUS, 8' DEEP, HS110N, LIGHT, 3- INLET, 2- 1084, 600 SERIES
350	FINISH: NA TEXTURE:	ANGULAR: X ± 0.5 THIRD ANGLE PROJECTION			
ENGINEERING DRAWING NUMBER: 00017350	NA	0 <			PART NUMBER: SCALE: SIZE: 1:192
w .	MWorking\000173)			00017350 SHEET: 20F4 A



UNLESS OTHERWISE SPECIFIED DESIGNED BY:
DIMENSIONS ARE IN INCHES BUMPHREY CREATION DATE: **HYDRA POOLS** 6/27/2013 DETAILED BY: RSANVICENTE DETAILED DATE: 1/23/2018 LAST REVISED DATE: TITLE: LAYOUT, 18' X 43' X 28', TRUE L, RIGHT, 2' RADIUS, 8' DEEP, 1/23/2018

HS110N, LIGHT, 3- INLET, 2- 1084, 600 SERIES LAST REVISED BY: hyeng MATERIAL: HEAT TREAT: ANGULAR: X ± 0.5 THIRD ANGLE PROJECTION PART NUMBER: SCALE: 1:192 (0)00017350 SHEET: 3 OF 4 C:\PDMWorking\00017350

