

Area: 973.69ft ^2 Perimeter: 136.56ft

Volume = 31460 US gallons

NOTES:

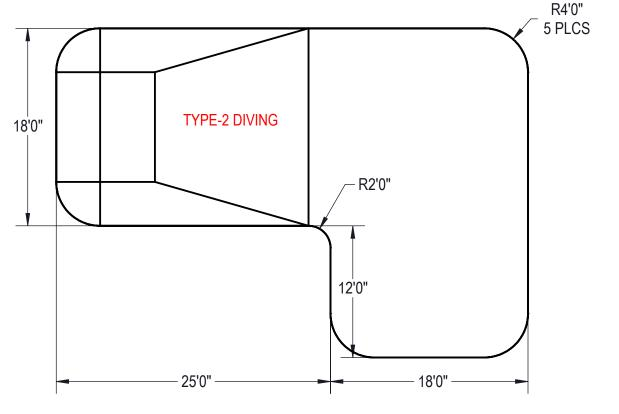
- THESE ARE FINISHED DIMENSIONS READY FOR THE LINER.
- 2. DIMENSIONS ARE FROM INSIDE POOL PANELS.
- ROPE AND FLOAT ASSEMBLY SHOULD BE INSTALLED IN ACCORDANCE WITH CURRENT ANSI/ASPS/ICC REGULATIONS
- HYDRA LINER TRACK FOR STEPS IS INSTALLED WITH THE BARB FACING THE RISER WALL ON THE STEP.

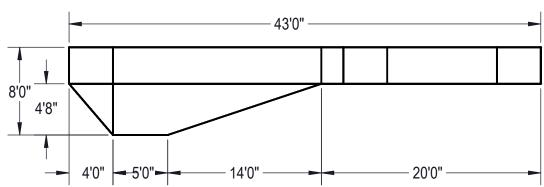
EXCAVATION NOTES:

- i. ROUGH EXCAVATION SHOULD BE 2" DEEPER IN EACH INSTANCE.
- SOIL TO HAVE MINIMUM BEARING CAPACITY OF 1500 PSF.
- LOCATE TOP OF POOL AT LEAST 6" ABOVE THE SURROUNDING LAND ELEVATION.
- SEE "OVER DIG DETAIL" FOR EXCAVATION AROUND POOL.
- 9. FILL VOIDS UNDER BASE OF PANELS AND TAMP WELL.
- 10. BACK FILL WITH NON-EXPANSIVE MATERIAL.
- 11. FOLLOW ALL CURRENT ANSI / APSP / ICC GUIDELINES FOR RESIDENTIAL POOLS

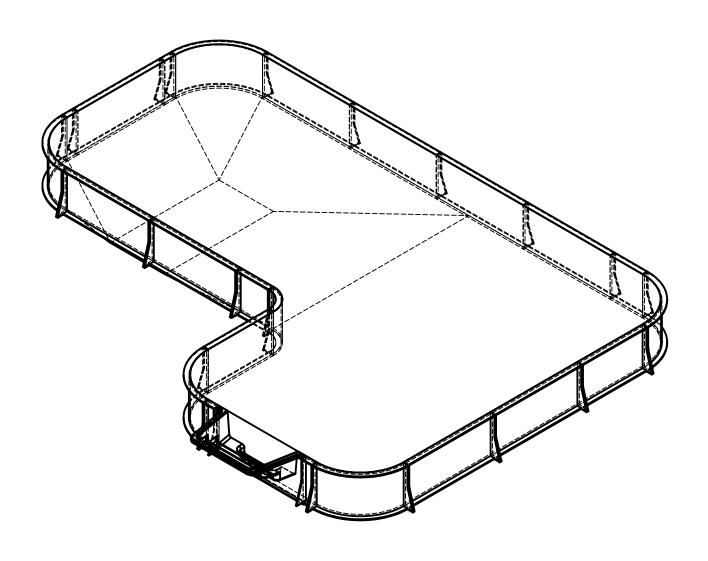
IMPORTANT NOTES:

THIS DOCUMENT IS FOR ILLUSTRATIVE PURPOSES ONLY. THE DEALER OR CONTRACTOR WHO SELLS OR INSTALLS YOUR POOL IS AN INDEPENDENT CONTRACTOR AND IS NOT AN AGENT OF THE MANUFACTURER. THE CONSTRUCTION METHODS ILLUSTRATED HERE ARE SUGGESTIONS AND APPLY ONLY TO NORMAL GROUND CONDITIONS. THERE MAY BE ADDITIONAL PRECAUTIONS AND/OR METHODS OF CONSTRUCTION. PROPER INSTALLATION IS THE RESPONSIBILITY OF THE DEALER/BUILDER/CONTRACTOR.





ENGINEERING DRAWING NUMBER: 00017404	NA HEAT TREAT: NA FINISH: NA TEXTURE: NA	XXX ± .001 XXXX ± .0005	MATERIAL: Material <not specified=""></not>	1/25/2018	PART NUMBER: A 43 X 30, TROE LEFT, 4 RADIOS, 6 DEEF, HS110N, LIGHT, 3- INLET, 2- 1084, 600 SERIES
BER:	lbs VOLUME: 119089599362. 00 Inch ² COLOR:	TOLERANCES DECIMALS: X ± .1 XX ± .01	DETAILED BY: RSANVICENTE	DETAILED DATE: 1/25/2018 LAST REVISED DATE:	TITLE: LAYOUT, 18' X 43' X 30', TRUE L, LEFT, 4' RADIUS, 8' DEEP,
	WEIGHT: 119089599.36	UNLESS OTHERWISE SPECIFIED	DEGIGIAED DT.	2/19/2013	HYDRA POOLS



	WEIGHT: 380752.58 lbs VOLUME:	CIVEE OF CHILDRING OF EOU IED	DESIGNED BY: BUMPHREY	10/5/2011	HYDRA POOLS			
ć:	Inch ³	TOLERANCES DECIMALS: X ± .1	DETAILED BY: RSANVICENTE	DETAILED DATE: 1/25/2018				
JMBE	COLOR:	XXX ± .001	LAST REVISED BY: hyeng	LAST REVISED DATE: 1/25/2018	TITLE: LAYOUT, 18' X 43' X 30', TRUE L, LEFT, 4' RADIUS, 8' DEEP,			
NG N	HEAT TREAT:		MATERIAL:	1/23/2010	HS110N, LIGHT, 3- INLET, 2- 1084, 600 SERIES			
RAWING NUMBER:	FINISH:	ANGULAR: X ± 0.5						
™6₽ 7 4	TEXTURE:	THIRD ANGLE PROJECTION			PART NUMBER: ISCALE: ISIZE:			
01					00047404			
0001740					0001/404 SHEET: 3 OF 4			
	C:PDMWorking100017404							

