

Area: 1192.64ft ^2 Perimeter: 152.83ft

**Volume = 37210 US gallons** 

## NOTES:

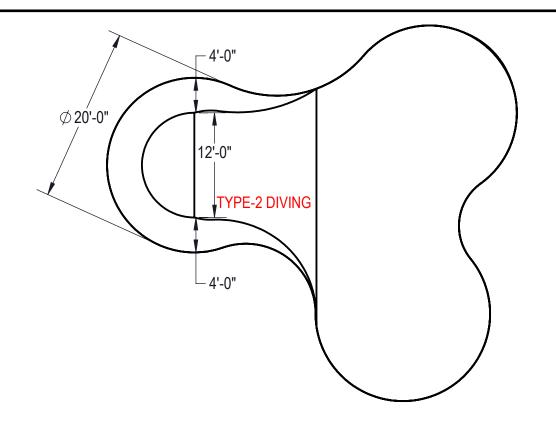
- THESE ARE FINISHED DIMENSIONS READY FOR THE LINER.
- 2. DIMENSIONS ARE FROM INSIDE POOL PANELS.
- ROPE AND FLOAT ASSEMBLY SHOULD BE INSTALLED IN ACCORDANCE WITH CURRENT ANSI/ASPS/ICC REGULATIONS
- HYDRA LINER TRACK FOR STEPS IS INSTALLED WITH THE BARB FACING THE RISER WALL ON THE STEP.

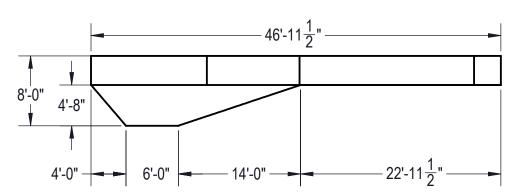
## EXCAVATION NOTES:

- 5. ROUGH EXCAVATION SHOULD BE 2" DEEPER IN EACH INSTANCE.
- SOIL TO HAVE MINIMUM BEARING CAPACITY OF 1500 PSF.
- LOCATE TOP OF POOL AT LEAST 6" ABOVE THE SURROUNDING LAND ELEVATION.
- SEE "OVER DIG DETAIL" FOR EXCAVATION AROUND POOL.
- FILL VOIDS UNDER BASE OF PANELS AND TAMP WELL.
- BACK FILL WITH NON-EXPANSIVE MATERIAL.
- 11. FOLLOW ALL CURRENT ANSI / APSP / ICC GUIDELINES FOR RESIDENTIAL POOLS

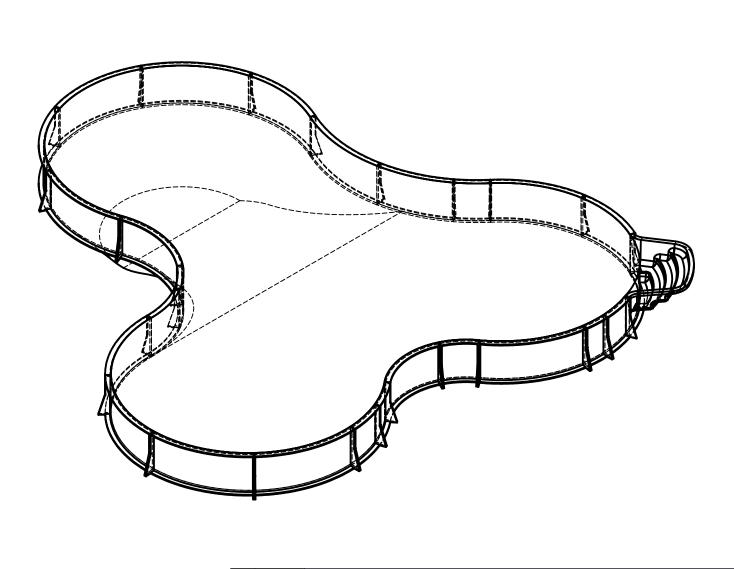
## IMPORTANT NOTES:

THIS DOCUMENT IS FOR ILLUSTRATIVE PURPOSES ONLY. THE DEALER OR CONTRACTOR WHO SELLS OR INSTALLS YOUR POOL IS AN INDEPENDENT CONTRACTOR AND IS NOT AN AGENT OF THE MANUFACTURER. THE CONSTRUCTION METHODS ILLUSTRATED HERE ARE SUGGESTIONS AND APPLY ONLY TO NORMAL GROUND CONDITIONS. THERE MAY BE ADDITIONAL PRECAUTIONS AND/OR METHODS OF CONSTRUCTION. PROPER INSTALLATION IS THE RESPONSIBILITY OF THE DEALER/BUILDER/CONTRACTOR.





	WEIGHT: 310536.235 lbs VOLUME:		DESIGNED BY: BUMPHREY	5/20/2015	HYDRA POOLS
Ä.	8595615.808 Inch³	DECIMALS: X ± .1	DETAILED BY: BUMPHREY	DETAILED DATE: 1/18/2018	
	COLOR: NA HEAT TREAT:	XXX ± .001 XXXX ± .0005	bumphrey	LAST REVISED DATE: 1/18/2018	TITLE: LAYOUT, 20' X 43' X 47', AMEBA, 8' DEEP, HS311N, LIGHT, 3-1084, 3-INLET, 600 SERIES
(೧)≨	NA FINISH: NA	ANGULAR: X ± 0.5	MATERIAL: Water		
172(	TEXTURE: NA	THIRD ANGLE PROJECTION			PART NUMBER: SCALE: SIZE: 1:132
00017					00017260 SHET: A
C:\PDI	Mworking\000172	60			



	WEIGHT: 431741.6 lbs VOLUME:	UNLESS OTHERWISE SPECIFIED DIMENSIONS ARE IN INCHES	DESIGNED BY: BUMPHREY	5/20/2015	HYDRA POOLS
άź	Inch <sup>3</sup>	TOLERANCES DECIMALS: X ± .1	DETAILED BY: BUMPHREY	DETAILED DATE: 1/18/2018	
NUMBER:	COLOR: HEAT TREAT:	XXX ± .001 XXXX ± .0005	bumphrey	LAST REVISED DATE: 1/18/2018	TITLE: LAYOUT, 20' X 43' X 47', AMEBA, 8' DEEP, HS311N, LIGHT, 3- 1084, 3-INLET, 600 SERIES
SAWING 60	FINISH:	ANGULAR: X ± 0.5	MATERIAL:		
RING DE 172	TEXTURE:	THIRD ANGLE PROJECTION			PART NUMBER:   SCALE:   SIZE:
ENGINEERING DR 000172					00017260   1:84   A
	Mworking\000172	60			

