

NOTES:

- 1. THESE ARE FINISHED DIMENSIONS READY FOR THE LINER.
- 2. DIMENSIONS ARE FROM INSIDE POOL PANELS.
- ROPE AND FLOAT ASSEMBLY SHOULD BE INSTALLED IN ACCORDANCE WITH CURRENT ANSI/ASPS/ICC REGULATIONS
- HYDRA LINER TRACK FOR STEPS IS INSTALLED WITH THE BARB FACING THE RISER WALL ON THE STEP.

EXCAVATION NOTES:

- 5. ROUGH EXCAVATION SHOULD BE 2" DEEPER IN EACH INSTANCE.
- SOIL TO HAVE MINIMUM BEARING CAPACITY OF 1500 PSF.
- LOCATE TOP OF POOL AT LEAST 6" ABOVE THE SURROUNDING LAND ELEVATION.
- SEE "OVER DIG DETAIL" FOR EXCAVATION AROUND POOL.
- 9. FILL VOIDS UNDER BASE OF PANELS AND TAMP WELL.
- 10. BACK FILL WITH NON-EXPANSIVE MATERIAL.
- 11. FOLLOW ALL CURRENT ANSI / APSP / ICC GUIDELINES FOR RESIDENTIAL POOLS

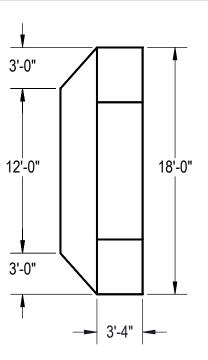
IMPORTANT NOTES:

THIS DOCUMENT IS FOR ILLUSTRATIVE PURPOSES ONLY. THE DEALER OR CONTRACTOR WHO SELLS OR INSTALLS YOUR POOL IS AN INDEPENDENT CONTRACTOR AND IS NOT AN AGENT OF THE MANUFACTURER. THE CONSTRUCTION METHODS ILLUSTRATED HERE ARE SUGGESTIONS AND APPLY ONLY TO NORMAL GROUND CONDITIONS. THERE MAY BE ADDITIONAL PRECAUTIONS AND/OR METHODS OF CONSTRUCTION. PROPER INSTALLATION IS THE RESPONSIBILITY OF THE DEALER/BUILDER/CONTRACTOR.

| ITEM | FILE NAME | DESCRIPTION | CUSTOMER DRAWING# | VENDOR PART# | QTY. |
|------|-----------------|---|----------------------|-----------------|------|
| 1 | | BOLT, FLANGE, 3/8-16 X 1", PACK (50) | HPS1916 | HPS1916 | 4 |
| 2 | SBRACE | BRACE, FOLD OVER WITH TURNBUCKLE, STEEL, HPSFOB | HPSFOB | HPSFOB | 18 |
| 3 | PANEL, STRAIGHT | PANEL, 1' LONG, 700 SERIES | HPSE101P | 00002469 | 4 |
| 4 | PANEL, STRAIGHT | PANEL, 4' LONG, 700 SERIES | HPSE104P | 00002723 | 2 |
| 5 | PANEL, RADIUS | PANEL, 4' RADIUS, 6'-3 3\8" LONG, 700 SERIES | HPSE4R | 00002458 | 4 |
| 6 | PANEL, STRAIGHT | PANEL, 8' LONG, 1084, 700 SERIES | HPSE10884 | 00004966 | 2 |
| 7 | PANEL, STRAIGHT | PANEL, 8' LONG, 700 SERIES | HPSE108P | 00004961 | 1 |
| 8 | PANEL, STRAIGHT | PANEL, 8' LONG, INLET, 700 SERIES | HPSE108I | 00004969 | 3 |
| 9 | PANEL, STRAIGHT | PANEL, 8' LONG, LIGHT, 700 SERIES | HPSE108L | 00004962 | 1 |
| 10 | HS110N | STEP, 8', TWIN SEAT, 4 TREAD | HS110N | HS110N | 1 |

REVISION HISTORY

| | | | | | 02.11, 1.112.13 | 11011011 | 11011011 |
|--|---------------------------|---|------------------------------|-------------------------------|---|----------|--------------------------|
| | WEIGHT: lbs VOLUME: | UNLESS OTHERWISE SPECIFIED DIMENSIONS ARE IN INCHES | DESIGNED BY: BUMPHREY | 4/9/2013 | HYDRA | POOLS | |
| άć | Inch ³ | TOLERANCES DECIMALS: X ± .1 | DETAILED BY: BUMPHREY | DETAILED DATE: 12/12/2017 | | | |
| NUMBE | COLOR: HEAT TREAT: | XXX ± .001 XXXX + .0005 | LAST REVISED BY: bumphrey | LAST REVISED DATE: 12/12/2017 | TITLE: LAYOUT, 18' X 36' RECTANO BOTTOM, HS110N, LIGHT | | |
| | FINISH: | ANGULAR: X ± 0.5 | MATERIAL: | | , , , | , , , | |
| 160 160 160 160 160 160 160 160 160 160 | TEXTURE: | THIRD ANGLE PROJECTION | | | PART NUMBER: | | ISCALE: ISIZE: |
| ENGINEERING DRAWING NUMBER: 00016918 | | | | | 000169 | 18 | 1:72 SHEET: 1 OF 3 |
| ш. | Mworking\000169 | 18 | ı. | | 300100 | | 1 31 0 |



Area: 634.27ft ^2 Perimeter: 101.13ft

Volume = 18967 US gallons

NOTES:

- 1. THESE ARE FINISHED DIMENSIONS READY FOR THE LINER.
- DIMENSIONS ARE FROM INSIDE POOL PANELS.
- ROPE AND FLOAT ASSEMBLY SHOULD BE INSTALLED IN ACCORDANCE WITH CURRENT ANSI/ASPS/ICC REGULATIONS
- HYDRA LINER TRACK FOR STEPS IS INSTALLED WITH THE BARB FACING THE RISER WALL ON THE STEP.

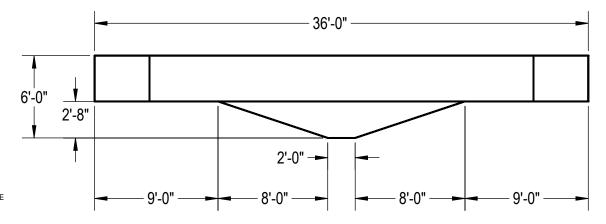
EXCAVATION NOTES:

- ROUGH EXCAVATION SHOULD BE 2" DEEPER IN EACH INSTANCE.
- 6. SOIL TO HAVE MINIMUM BEARING CAPACITY OF 1500 PSF.
- LOCATE TOP OF POOL AT LEAST 6" ABOVE THE SURROUNDING LAND ELEVATION.
- SEE "OVER DIG DETAIL" FOR EXCAVATION AROUND POOL.
- 9. FILL VOIDS UNDER BASE OF PANELS AND TAMP WELL.
- 10. BACK FILL WITH NON-EXPANSIVE MATERIAL.
- 11. FOLLOW ALL CURRENT ANSI / APSP / ICC GUIDELINES FOR RESIDENTIAL POOLS IMPORTANT NOTES:

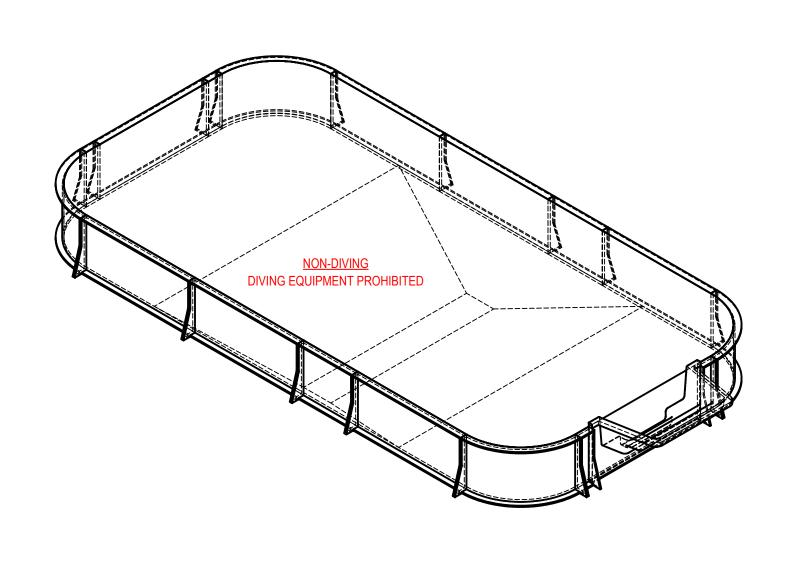
THIS DOCUMENT IS FOR ILLUSTRATIVE PURPOSES ONLY. THE DEALER OR CONTRACTOR WHO SELLS OR INSTALLS YOUR POOL IS AN INDEPENDENT CONTRACTOR AND IS NOT AN AGENT OF THE MANUFACTURER. THE CONSTRUCTION METHODS ILLUSTRATED HERE ARE SUGGESTIONS AND APPLY ONLY TO NORMAL GROUND CONDITIONS. THERE MAY BE ADDITIONAL PRECAUTIONS AND/OR METHODS OF CONSTRUCTION. PROPER INSTALLATION IS THE RESPONSIBILITY OF THE DEALER/BUILDER/CONTRACTOR.

NON-D VING
DIVING EQUIPMENT PROHIBITED

R4'-0"
4 PLCS



| č | | VOLUME: Inch ³ | TOLERANCES DECIMALS: X ± .1 | BUMPHREY | 4/9/2013 DETAILED DATE: 12/12/2017 | HYDRA POOLS |
|-----|---------|---|------------------------------|---|-------------------------------------|---|
| DRA | 0016918 | COLOR: NA HEAT TREAT: NA FINISH: NA TEXTURE: NA | XXX ± .001 XXXX ± .0005 | LAST REVISED BY: bumphrey MATERIAL: | LAST REVISED DATE: 12/12/2017 | PART NUMBER: TITLE: LAYOUT, 18' X 36' RECTANGLE, 4' RADIUS, 6' DEEP, SPORT BOTTOM, HS110N, LIGHT, 2-1084, 3-INLET, 700 SERIES PART NUMBER: SCALE: 1:84 SHEET: SIZE: 1:84 SHEET: SIZE: 1:84 |
| 핆 | 0 | /working\000169 | 18 | | | 00010310 20F3 / 1 |



| | WEIGHT: lbs VOLUME: | UNLESS OTHERWISE SPECIFIED DIMENSIONS ARE IN INCHES | DESIGNED BY: BUMPHREY | 4/9/2013 | HYDRA POOLS |
|-----------------------|---------------------------|---|------------------------------|-------------------------------|---|
| ~ | Inch ³ | TOLERANCES DECIMALS: X ± .1 | | DETAILED DATE: 12/12/2017 | TITBIVET GGEG |
| NUMBER: | COLOR: HEAT TREAT: | XXX ± .001 XXXX ± .0005 | LAST REVISED BY: bumphrey | LAST REVISED DATE: 12/12/2017 | TITLE: LAYOUT, 18' X 36' RECTANGLE, 4' RADIUS, 6' DEEP, SPORT BOTTOM, HS110N, LIGHT, 2-1084, 3-INLET, 700 SERIES |
| Zwillig 200 | FINISH: | ANGULAR: X ± 0.5 | MATERIAL: | | |
| NEERING DR/ 101697 | TEXTURE: | THIRD ANGLE PROJECTION | | | PART NUMBER: SCALE: SIZE: |
| ENGINEER 0001 | | | | | 00016918 HEET: A |