

NOTES:

- THESE ARE FINISHED DIMENSIONS READY FOR THE LINER.
- DIMENSIONS ARE FROM INSIDE POOL PANELS.
- ROPE AND FLOAT ASSEMBLY SHOULD BE INSTALLED IN ACCORDANCE WITH CURRENT ANSI/ASPS/ICC REGULATIONS
- HYDRA LINER TRACK FOR STEPS IS INSTALLED WITH THE BARB FACING THE RISER WALL ON THE STEP.

EXCAVATION NOTES:

- ROUGH EXCAVATION SHOULD BE 2" DEEPER IN EACH INSTANCE.
- SOIL TO HAVE MINIMUM BEARING CAPACITY OF 1500 PSF.
- LOCATE TOP OF POOL AT LEAST 6" ABOVE THE SURROUNDING LAND ELEVATION.
- SEE "OVER DIG DETAIL" FOR EXCAVATION AROUND POOL.
- FILL VOIDS UNDER BASE OF PANELS AND TAMP WELL.
- 10. BACK FILL WITH NON-EXPANSIVE MATERIAL.
- 11. FOLLOW ALL CURRENT ANSI / APSP / ICC GUIDELINES FOR RESIDENTIAL POOLS

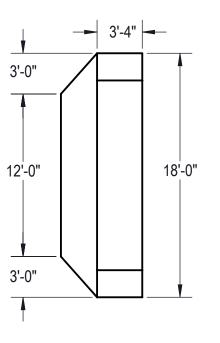
IMPORTANT NOTES:

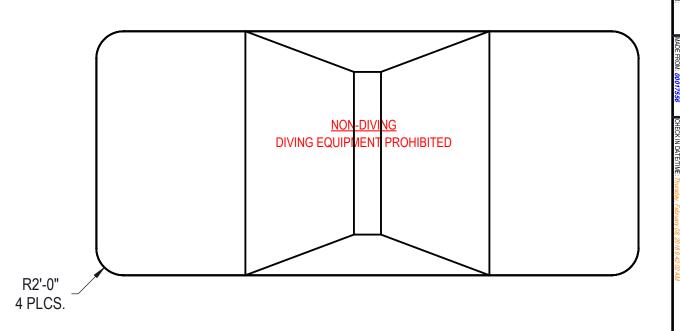
THIS DOCUMENT IS FOR ILLUSTRATIVE PURPOSES ONLY. THE DEALER OR CONTRACTOR WHO SELLS OR INSTALLS YOUR POOL IS AN INDEPENDENT CONTRACTOR AND IS NOT AN AGENT OF THE MANUFACTURER. THE CONSTRUCTION METHODS ILLUSTRATED HERE ARE SUGGESTIONS AND APPLY ONLY TO NORMAL GROUND CONDITIONS. THERE MAY BE ADDITIONAL PRECAUTIONS AND/OR METHODS OF CONSTRUCTION. PROPER INSTALLATION IS THE RESPONSIBILITY OF THE DEALER/BUILDER/CONTRACTOR.

ITEM	FILE NAME	DESCRIPTION	DRAWING#	PART#	QTY.	ı
1	BOLT, PACK	BOLT, FLANGE, 3/8-16 X 1", PACK (50)	HPS1916	HPS1916	5	ı
2	SBRACE	BRACE, FOLD OVER WITH TURNBUCKLE, STEEL, HPSFOB	HPSFOB	HPSFOB	20	ı
3	PANEL, RADIUS	PANEL, 2' RADIUS, 3-2" LONG, 700 SERIES	HPSE2R	00002541	4	ı
4	PANEL, STRAIGHT	PANEL, 3' LONG, 700 SERIES	HPSE103P	00002661	4	ı
5	PANEL, STRAIGHT	PANEL, 4' LONG, 700 SERIES	HPSE104P	00002723	1	ı
6	PANEL, STRAIGHT	PANEL, 6' LONG, INLET, 700 SERIES	HPSE106I	00006322	2	ı
7	PANEL, STRAIGHT	PANEL, 8' LONG, 1084, 700 SERIES	HPSE10884	00004966	2	ı
8	PANEL, STRAIGHT	PANEL, 8' LONG, 700 SERIES	HPSE108P	00004961	4	ı
9	PANEL, STRAIGHT	PANEL, 8' LONG, INLET, 700 SERIES	HPSE108I	00004969	1	ı
10	PANEL, STRAIGHT	PANEL, 8' LONG, LIGHT, 700 SERIES	HPSE108L	00004962	1	ı
11	HS110N	STEP, 8', TWIN SEAT, 4 TREAD	HS110N	HS110N	1	ı

REVISION HISTORY

			HOTION	OTEL , O, I WING	OLAT, 4 TREAD HOTTON I		
	WEIGHT: lbs VOLUME:	UNLESS OTHERWISE SPECIFIED DIMENSIONS ARE IN INCHES	DESIGNED BY: BUMPHREY	4/18/2013	HYDRA POOLS		
άć	Inch ³	TOLERANCES DECIMALS: X ± .1	DETAILED BY: RSANVICENTE	DETAILED DATE: 2/8/2018			
IG NUMBE	COLOR: NA HEAT TREAT: NA	XXX ± .001 XXXX ± .0005	LAST REVISED BY: hyeng MATERIAL:	LAST REVISED DATE: 2/8/2018	LAYOUT, 18' X 40', RECTANGLE, 2' RADIUS, SPOF BOTTOM, HS110N, LIGHT, 3- INLET, 2- 1084, 700 SEF		
564 564	FINISH: NA TEXTURE:	ANGULAR: X ± 0.5 THIRD ANGLE PROJECTION					
ENGINEERING DRAWING NUMBER: 00017564	NA ————————————————————————————————————				PART NUMBER: SCALE: 1:128 SHEET: 1.0F3 A		
ш	orking\00017564		Į.		1013		





Area: 716.57ft ^2 Perimeter: 112.57ft

Volume = 21019 US gallons

NOTES:

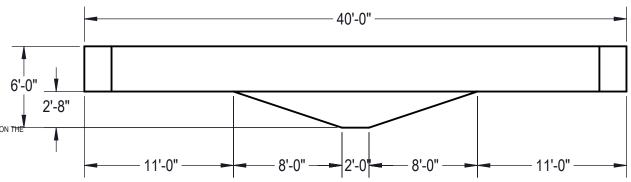
- THESE ARE FINISHED DIMENSIONS READY FOR THE LINER.
- DIMENSIONS ARE FROM INSIDE POOL PANELS. 2.
- ROPE AND FLOAT ASSEMBLY SHOULD BE INSTALLED IN ACCORDANCE WITH CURRENT 3. ANSI/ASPS/ICC REGULATIONS
- HYDRA LINER TRACK FOR STEPS IS INSTALLED WITH THE BARB FACING THE RISER WALL ON THE

EXCAVATION NOTES:

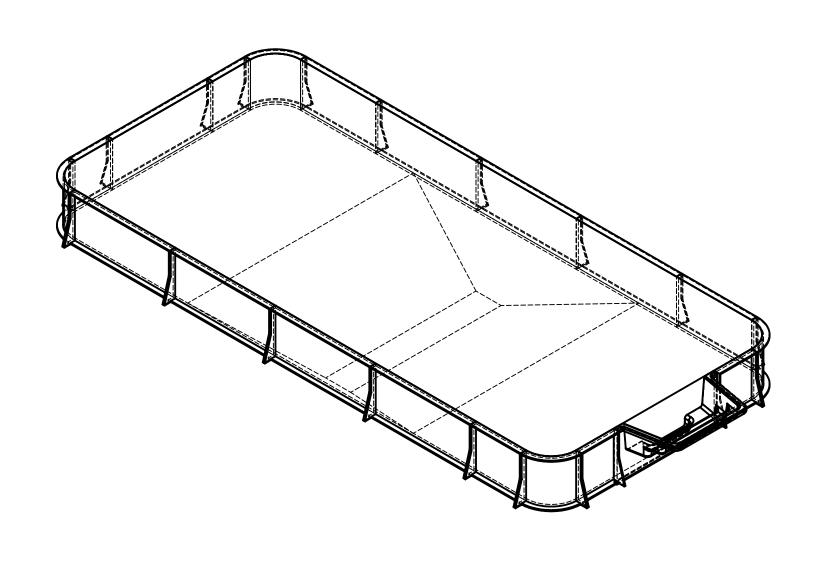
- ROUGH EXCAVATION SHOULD BE 2" DEEPER IN EACH INSTANCE. 5
- SOIL TO HAVE MINIMUM BEARING CAPACITY OF 1500 PSF.
- LOCATE TOP OF POOL AT LEAST 6" ABOVE THE SURROUNDING LAND ELEVATION.
- SEE "OVER DIG DETAIL" FOR EXCAVATION AROUND POOL.
- FILL VOIDS UNDER BASE OF PANELS AND TAMP WELL.
- 10. BACK FILL WITH NON-EXPANSIVE MATERIAL.
- 11. FOLLOW ALL CURRENT ANSI / APSP / ICC GUIDELINES FOR RESIDENTIAL POOLS

IMPORTANT NOTES:

THIS DOCUMENT IS FOR ILLUSTRATIVE PURPOSES ONLY. THE DEALER OR CONTRACTOR WHO SELLS OR INSTALLS YOUR POOL IS AN INDEPENDENT CONTRACTOR AND IS NOT AN AGENT OF THE MANUFACTURER. THE CONSTRUCTION METHODS ILLUSTRATED HERE ARE SUGGESTIONS AND APPLY ONLY TO NORMAL GROUND CONDITIONS. THERE MAY BE ADDITIONAL PRECAUTIONS AND/OR METHODS OF CONSTRUCTION. PROPER INSTALLATION IS THE RESPONSIBILITY OF THE DEALER/BUILDER/CONTRACTOR.



ů.	VOLUME: Inch ³	TOLERANCES DECIMALS: X ± .1	BUMPHREY	4/16/2013 DETAILED DATE: 2/8/2018	HYDRA POOLS
G DRAWING NUMBER: 7564	COLOR: NA HEAT TREAT: NA FINISH: NA TEXTURE:	$ \begin{array}{c} XX \pm .01 \\ XXX \pm .001 \\ XXXX \pm .0005 \\ \end{array} $ ANGULAR: X ± 0.5 THIRD ANGLE PROJECTION	LAST REVISED BY: hyeng MATERIAL:	LAST REVISED DATE: 2/8/2018	BOTTOM, HS110N, LIGHT, 3- INLET, 2- 1084, 700 SERIES
ENGINEERING 00017	NA				PART NUMBER: 00017564 SCALE: 1:128 SIZE:



	WEIGHT: lbs	UNLESS OTHERWISE SPECIFIED	DESIGNED BY: BUMPHREY	CREATION DATE:	HYDRA POOLS
	VOLUME:	DINILINGIONS AILL IN INCITES	DUMPRET	4/18/2013	I TUKA PUULS
	Inch ³		DETAILED BY:	DETAILED DATE:	
άź		DECIMALS: X ± .1	RSANVICENTE	2/8/2018	
NUMBE	COLOR: NA	XX ± .01 XXX ± .001	LAST REVISED BY:	LAST REVISED DATE:	TITLE: LAYOUT, 18' X 40', RECTANGLE, 2' RADIUS, SPORT
Ź	HEAT TREAT:	XXXX ± .0005	hyeng	2/8/2018	BOTTOM, HS110N, LIGHT, 3- INLET, 2- 1084, 700 SERIES
			MATERIAL:		
7,હ	FINISH:	ANGULAR: X ± 0.5			
DRAWING 564	TEXTURE:	THIRD ANGLE PROJECTION			
	NA				PART NUMBER: SCALE: SIZE:
₽Ċ	•				
ENGINEERING I		_			UUU1/504 SHEET: AI
	W1/100047504		l		00011001