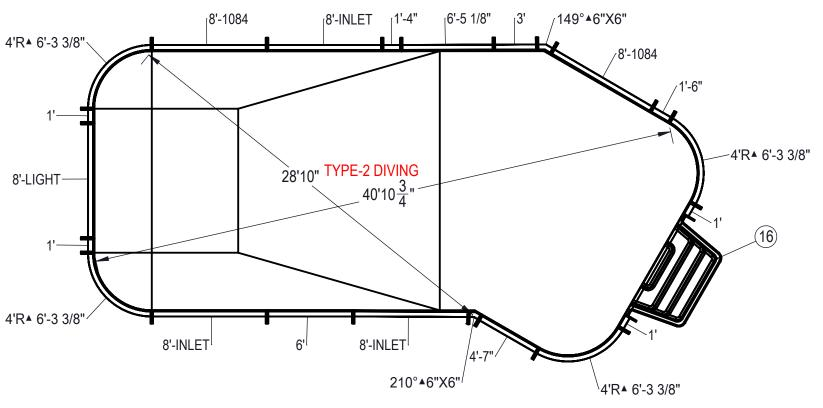
REVISION HISTORY

REV. DESCRIPTION DATE ECO BY

REV. BY



NOTES:

- THESE ARE FINISHED DIMENSIONS READY FOR THE LINER.
- DIMENSIONS ARE FROM INSIDE POOL PANELS.
- ROPE AND FLOAT ASSEMBLY SHOULD BE INSTALLED IN ACCORDANCE WITH CURRENT ANSI/ASPS/ICC REGULATIONS
- HYDRA LINER TRACK FOR STEPS IS INSTALLED WITH THE BARB FACING THE RISER WALL ON THE STEP.

EXCAVATION NOTES:

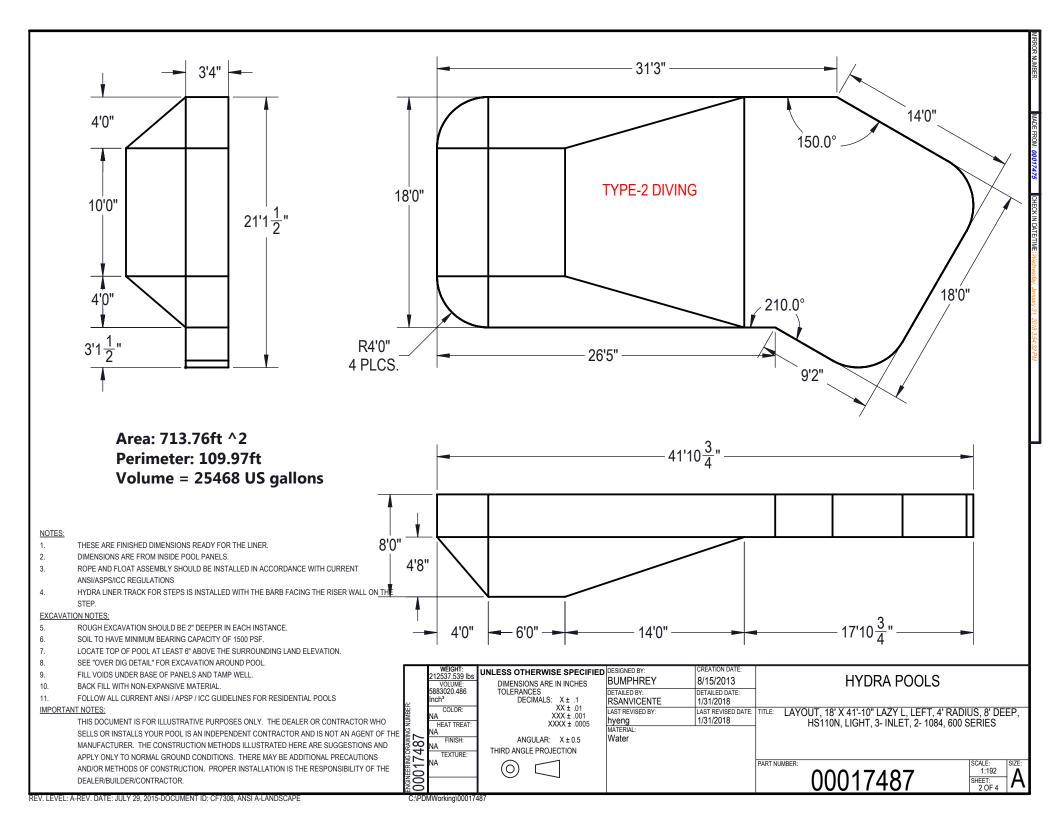
- 5. ROUGH EXCAVATION SHOULD BE 2" DEEPER IN EACH INSTANCE.
- SOIL TO HAVE MINIMUM BEARING CAPACITY OF 1500 PSF.
- LOCATE TOP OF POOL AT LEAST 6" ABOVE THE SURROUNDING LAND ELEVATION.
- SEE "OVER DIG DETAIL" FOR EXCAVATION AROUND POOL.
- 9. FILL VOIDS UNDER BASE OF PANELS AND TAMP WELL.
- 10. BACK FILL WITH NON-EXPANSIVE MATERIAL.
- 11. FOLLOW ALL CURRENT ANSI / APSP / ICC GUIDELINES FOR RESIDENTIAL POOLS

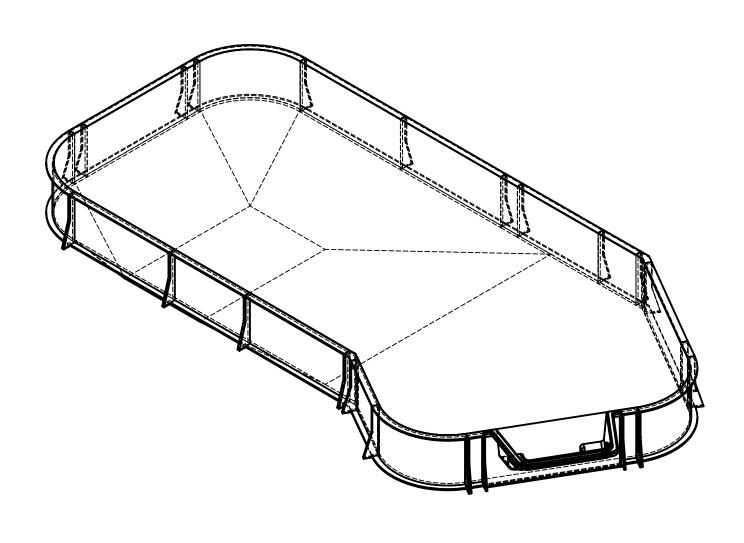
IMPORTANT NOTES:

THIS DOCUMENT IS FOR ILLUSTRATIVE PURPOSES ONLY. THE DEALER OR CONTRACTOR WHO SELLS OR INSTALLS YOUR POOL IS AN INDEPENDENT CONTRACTOR AND IS NOT AN AGENT OF THE MANUFACTURER. THE CONSTRUCTION METHODS ILLUSTRATED HERE ARE SUGGESTIONS AND APPLY ONLY TO NORMAL GROUND CONDITIONS. THERE MAY BE ADDITIONAL PRECAUTIONS AND/OR METHODS OF CONSTRUCTION. PROPER INSTALLATION IS THE RESPONSIBILITY OF THE DEALER/BUILDER/CONTRACTOR.

ITEM	FILE NAME	DESCRIPTION	CUSTOMER DRAWING #	VENDOR PART#	QTY.
1	BOLT, PACK	BOLT, FLANGE, 3/8-16 X 1", PACK (50)	HPS1916	HPS1916	6
2	SBRACE	BRACE, FOLD OVER WITH TURNBUCKLE, STEEL, HPSFOB	HPSFOB	HPSFOB	23
3	PANEL, ANGLE	PANEL, ANGLE, 6" X 6" X 149°, 600 SERIES	HPSD6X6149	00001388	1
4	PANEL, ANGLE	PANEL, ANGLE, 6" X 6" X 210°, 600 SERIES	HPSDLLR	00001675	1
5	PANEL, STRAIGHT	PANEL, 1' LONG, 600 SERIES	HPSD101P	00000621	4
6	PANEL, STRAIGHT	PANEL, 1'-4" LONG, 600 SERIES	HPSCS2	00004831	1
7	PANEL, STRAIGHT	PANEL, 1'-6" LONG, 600 SERIES	HPSD16P	00001252	1
8	PANEL, STRAIGHT	PANEL, 3' LONG, 600 SERIES	HPSD103P	00000643	1
9	PANEL, RADIUS	PANEL, 4' RADIUS, 6'-3 3\8" LONG, 600 SERIES	HPSD4R	00000289	4
10	PANEL, STRAIGHT	PANEL, 4'-7" LONG, 600 SERIES	HPSCS5	00006540	1
11	PANEL, STRAIGHT	PANEL, 6' LONG, 600 SERIES	HPSD106P	00000676	1
12	PANEL, STRAIGHT	PANEL, 6'-5 1\8" LONG, 600 SERIES	HPSCS7	00002951	1
13	PANEL, STRAIGHT	PANEL, 8' LONG, 1084, 600 SERIES	HPSD10884	00002006	2
14	PANEL, STRAIGHT	PANEL, 8' LONG, INLET, 600 SERIES	HPSD108I	00000699	3
15	PANEL, STRAIGHT	PANEL, 8' LONG, LIGHT, 600 SERIES	HPSD108L	00000701	1
16	HS110N	STEP, 8', TWIN SEAT, 4 TREAD	HS110N	HS110N	1

WING NUMBER:	VOLUME: Inch³	TOLERANCES	DESIGNED BY: BUMPHREY DETAILED BY: RSANVICENTE	CREATION DATE: 8/15/2013 DETAILED DATE: 1/31/2018	HYDRA POOLS
	COLOR: HEAT TREAT: FINISH: TEXTURE:	XX ± .01 XXX ± .001 XXXX + .0005	LAST REVISED BY: hyeng MATERIAL:	LAST REVISED DATE: 1/31/2018	TITLE: LAYOUT, 18' X 41'-10" LAZY L, LEFT, 4' RADIUS, 8' DEEP, HS110N, LIGHT, 3- INLET, 2- 1084, 600 SERIES
ENGINEERING DRA 0001748	MWorking\000174	(a)			PART NUMBER: SCALE: 1:192 SHEET: 1 OF 4





WEIGHT: 325974.1 lbs. VOLUME: Inch¹ COLOR: HEAT TREAT: FINISH: TEXTURE:	TOLERANCES DECIMALS: X ± .1 XX ± .01 XXX + .01	DESIGNED BY: BUMPHREY DETAILED BY: RSANVICENTE LAST REVISED BY: hyeng MATERIAL:	CREATION DATE: 8/15/2013 DETAILED DATE: 1/31/2018 LAST REVISED DATE: 1/31/2018	HYDRA POOLS TITLE: LAYOUT, 18' X 41'-10" LAZY L, LEFT, 4' RADIUS, 8' DEEP, HS110N, LIGHT, 3- INLET, 2- 1084, 600 SERIES
C:\PDMWorking\0001				PART NUMBER: 00017487 SZAE: 1:192 SZE: 1:192 SAE: 1

