

- ROPE AND FLOAT ASSEMBLY SHOULD BE INSTALLED IN ACCORDANCE WITH CURRENT ANSI/ASPS/ICC REGULATIONS
- HYDRA LINER TRACK FOR STEPS IS INSTALLED WITH THE BARB FACING THE RISER WALL ON THE STEP.

EXCAVATION NOTES:

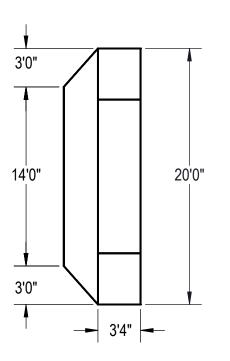
- ROUGH EXCAVATION SHOULD BE 2" DEEPER IN EACH INSTANCE.
- SOIL TO HAVE MINIMUM BEARING CAPACITY OF 1500 PSF.
- LOCATE TOP OF POOL AT LEAST 6" ABOVE THE SURROUNDING LAND ELEVATION.
- SEE "OVER DIG DETAIL" FOR EXCAVATION AROUND POOL. FILL VOIDS UNDER BASE OF PANELS AND TAMP WELL.
- 10.
- BACK FILL WITH NON-EXPANSIVE MATERIAL. 11. FOLLOW ALL CURRENT ANSI / APSP / ICC GUIDELINES FOR RESIDENTIAL POOLS

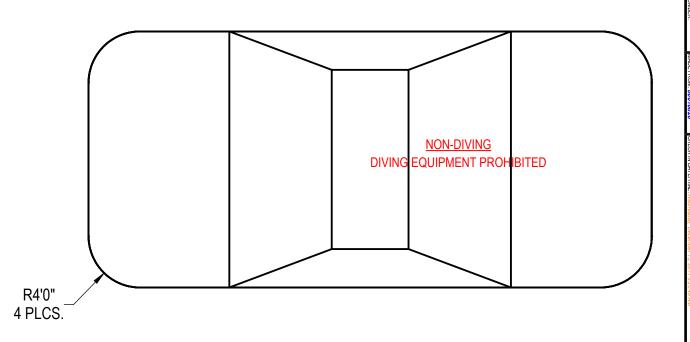
IMPORTANT NOTES:

THIS DOCUMENT IS FOR ILLUSTRATIVE PURPOSES ONLY. THE DEALER OR CONTRACTOR WHO SELLS OR INSTALLS YOUR POOL IS AN INDEPENDENT CONTRACTOR AND IS NOT AN AGENT OF THE MANUFACTURER. THE CONSTRUCTION METHODS ILLUSTRATED HERE ARE SUGGESTIONS AND APPLY ONLY TO NORMAL GROUND CONDITIONS. THERE MAY BE ADDITIONAL PRECAUTIONS AND/OR METHODS OF CONSTRUCTION. PROPER INSTALLATION IS THE RESPONSIBILITY OF THE DEALER/BUILDER/CONTRACTOR.

ITEM	FILE NAME	DESCRIPTION	CUSTOMER DRAWING#	VENDOR PART#	QTY.
1	BOLT, PACK	BOLT, FLANGE, 3/8-16 X 1", PACK (50)	HPS1916	HPS1916	5
2	SBRACE	BRACE, ADJUSTABLE, DEAD MAN, STEEL, HPSDBRCOMBO	HPSDBRCOMB	00002984	20
3	PANEL, STRAIGHT	PANEL, 2' LONG, 700 SERIES	HPSE102P	00005483	4
4	PANEL, STRAIGHT	PANEL, 4' LONG, 700 SERIES	HPSE104P	00002723	1
5	PANEL, STRAIGHT	PANEL, 4' LONG, INLET, 700 SERIES	HPSE104I	00006739	1
6	PANEL, RADIUS	PANEL, 4' RADIUS, 6'-3 3\8" LONG, 700 SERIES	HPSE4R	00002458	4
7	PANEL, STRAIGHT	PANEL, 8' LONG, 1084, 700 SERIES	HPSE10884	00004966	2
8	PANEL, STRAIGHT	PANEL, 8' LONG, 700 SERIES	HPSE108P	00004961	4
9	PANEL, STRAIGHT	PANEL, 8' LONG, INLET, 700 SERIES	HPSE108I	00004969	2
10	PANEL, STRAIGHT	PANEL, 8' LONG, LIGHT, 700 SERIES	HPSE108L	00004962	1
11	HS110N	STEP 8' TWIN SEAT 4 TREAD	HS110N	HS110N	1

	WEIGHT: Ibs VOLUME: Inch ³	TOLERANCES DECIMALS: X ± .1	DEGIGINED DT.	CREATION DATE: 4/18/2013 DETAILED DATE: 12/13/2017	HYDRA POOLS
市 ENGINEERING DRAWING NUMBER: OOO16033	NA COLOR: NA HEAT TREAT: NA FINISH: NA TEXTURE: NA	XX ± .01 XXX ± .001 XXXX + .0005		LAST REVISED DATE: 12/13/2017	TITLE: LAYOUT, 20'X 44' RECTANGLE, 4' RADIUS, 6' DEEP, SPORT BOTTOM, HS110N, LIGHT, 2-1084, 700 SERIES PART NUMBER: 00016932 SCALE: 1:192 SIZE: 1:192 SHEET: 1:105 SHEET: 1:105
	DMworking\000169	32			1013





Area: 866.27ft ^2 Perimeter: 121.13ft

Volume = 26508 US gallons

NOTES:

THESE ARE FINISHED DIMENSIONS READY FOR THE LINER.

DIMENSIONS ARE FROM INSIDE POOL PANELS.

 ROPE AND FLOAT ASSEMBLY SHOULD BE INSTALLED IN ACCORDANCE WITH CURRENT ANSI/ASPS/ICC REGULATIONS

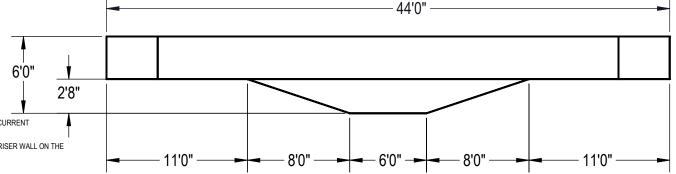
 HYDRA LINER TRACK FOR STEPS IS INSTALLED WITH THE BARB FACING THE RISER WALL ON THE STEP.

EXCAVATION NOTES:

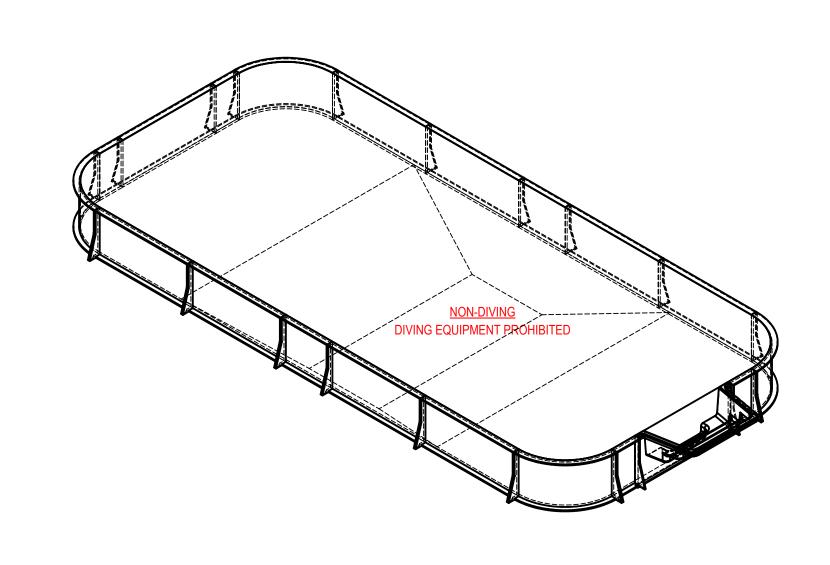
- 5. ROUGH EXCAVATION SHOULD BE 2" DEEPER IN EACH INSTANCE.
- SOIL TO HAVE MINIMUM BEARING CAPACITY OF 1500 PSF.
- LOCATE TOP OF POOL AT LEAST 6" ABOVE THE SURROUNDING LAND ELEVATION.
- SEE "OVER DIG DETAIL" FOR EXCAVATION AROUND POOL.
- FILL VOIDS UNDER BASE OF PANELS AND TAMP WELL.
- 10. BACK FILL WITH NON-EXPANSIVE MATERIAL.
- 11. FOLLOW ALL CURRENT ANSI / APSP / ICC GUIDELINES FOR RESIDENTIAL POOLS

IMPORTANT NOTES:

THIS DOCUMENT IS FOR ILLUSTRATIVE PURPOSES ONLY. THE DEALER OR CONTRACTOR WHO SELLS OR INSTALLS YOUR POOL IS AN INDEPENDENT CONTRACTOR AND IS NOT AN AGENT OF THE MANUFACTURER. THE CONSTRUCTION METHODS ILLUSTRATED HERE ARE SUGGESTIONS AND APPLY ONLY TO NORMAL GROUND CONDITIONS. THERE MAY BE ADDITIONAL PRECAUTIONS AND/OR METHODS OF CONSTRUCTION. PROPER INSTALLATION IS THE RESPONSIBILITY OF THE DEALER/BUILDER/CONTRACTOR.



		•			
ENGINEERING DRAWING NUMBER: 00016932	WEIGHT: lbs VOLUME:	UNLESS OTHERWISE SPECIFIED DIMENSIONS ARE IN INCHES	DESIGNED BY: BUMPHREY	4/16/2013	HYDRA POOLS
	Inch ³	DECIMALS: X ± .1 E	DETAILED BY: BUMPHREY	DETAILED DATE: 12/13/2017	
	NA HEAT TREAT		LAST REVISED BY: bumphrey	LAST REVISED DATE: 12/13/2017	TITLE: LAYOUT, 20' X 44' RECTANGLE, 4' RADIUS, 6' DEEP, SPORT BOTTOM, HS110N, LIGHT, 2-1084, 700 SERIES
	NA FINISH:	ANGULAR: X ± 0.5	MATERIAL:		, , ,
	TEXTURE:	THIRD ANGLE PROJECTION			PART NUMBER: SCALE: SIZE:
NGINEER!					00016932 SHEET: 1:192 SHEET: 2073 A
C:/I	DMworking\000169	32	ļ.		200.000



Г		WEIGHT: bs	UNLESS OTHERWISE SPECIFIED	DEGIGIALD DT.	CREATION DATE:	LIVDDA DOOLC
	Π.	VOLUME:	DIVILIAGIONS AIL IN INCLIES	-	4/18/2013	HYDRA POOLS
NUMBER:	Ľ	Inch ³	DECIMALS: X ± .1	DETAILED BY: BUMPHREY	DETAILED DATE: 12/13/2017	
	N	COLOR:	XXX + (1(1)	LAST REVISED BY:	LAST REVISED DATE:	TITLE: LAYOUT, 20' X 44' RECTANGLE, 4' RADIUS, 6' DEEP, SPORT
N	. E	HEAT TREAT:	XXXX ± .0005	bumphrey MATERIAL:	12/13/2017	BOTTOM, HS110N, LIGHT, 2-1084, 700 SERIES
Ĭ,	\sim $^{\mathbb{L}}$	IA FINISH:	ANGULAR: X ± 0.5	IMATERIAL:		
₽¥.	01693,	IA	THIRD ANGLE PROJECTION			
9	<u>ن</u>	TEXTURE:	THIRD ANGLE PROJECTION			Toolie Toole
	\leq	IA .				PART NUMBER: SCALE: SIZE: 1:192
(T)	\circ					
ă(0					30F3 / V