

NOTES:

- THESE ARE FINISHED DIMENSIONS READY FOR THE LINER.
- DIMENSIONS ARE FROM INSIDE POOL PANELS.
- ROPE AND FLOAT ASSEMBLY SHOULD BE INSTALLED IN ACCORDANCE WITH CURRENT ANSI/ASPS/ICC REGULATIONS
- HYDRA LINER TRACK FOR STEPS IS INSTALLED WITH THE BARB FACING THE RISER WALL ON THE STEP.

EXCAVATION NOTES:

- ROUGH EXCAVATION SHOULD BE 2" DEEPER IN EACH INSTANCE.
- SOIL TO HAVE MINIMUM BEARING CAPACITY OF 1500 PSF.
- LOCATE TOP OF POOL AT LEAST 6" ABOVE THE SURROUNDING LAND ELEVATION.
- SEE "OVER DIG DETAIL" FOR EXCAVATION AROUND POOL.
- 9. FILL VOIDS UNDER BASE OF PANELS AND TAMP WELL.
- BACK FILL WITH NON-EXPANSIVE MATERIAL.
- 11. FOLLOW ALL CURRENT ANSI / APSP / ICC GUIDELINES FOR RESIDENTIAL POOLS

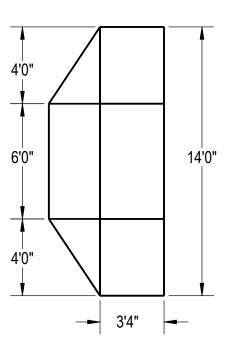
IMPORTANT NOTES:

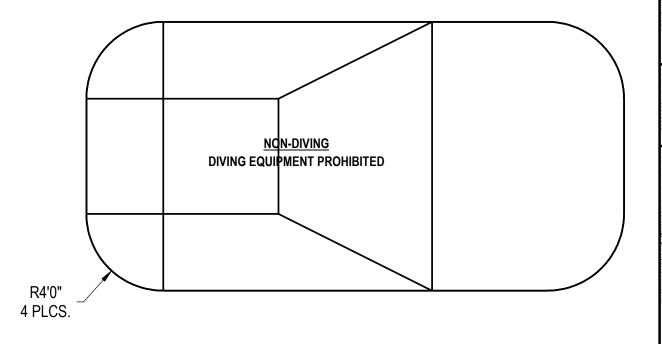
THIS DOCUMENT IS FOR ILLUSTRATIVE PURPOSES ONLY. THE DEALER OR CONTRACTOR WHO SELLS OR INSTALLS YOUR POOL IS AN INDEPENDENT CONTRACTOR AND IS NOT AN AGENT OF THE MANUFACTURER. THE CONSTRUCTION METHODS ILLUSTRATED HERE ARE SUGGESTIONS AND APPLY ONLY TO NORMAL GROUND CONDITIONS. THERE MAY BE ADDITIONAL PRECAUTIONS AND/OR METHODS OF CONSTRUCTION. PROPER INSTALLATION IS THE RESPONSIBILITY OF THE DEALER/BUILDER/CONTRACTOR.

ITEM	FILE NAME	DESCRIPTION	CUSTOMER DRAWING#	VENDOR PART#	QTY.
1	PANEL, STRAIGHT	PANEL, 8' LONG, 1084, 700 SERIES	HPSE10884	00004966	1
2	PANEL, STRAIGHT	PANEL, 4' LONG, INLET, 700 SERIES	HPSE104I	00006739	1
3	PANEL, STRAIGHT	PANEL, 8' LONG, 700 SERIES	HPSE108P	00004961	1
4	PANEL, STRAIGHT	PANEL, 8' LONG, INLET, 700 SERIES	HPSE108I	00004969	2
5	PANEL, STRAIGHT	PANEL, 4' LONG, 700 SERIES	HPSE104P	00002723	1
6	PANEL, STRAIGHT	PANEL, 6' LONG, LIGHT, 700 SERIES	HPSE106L	00006701	1
7	PANEL, RADIUS	PANEL, 4' RADIUS, 6'-3 3\8" LONG, 700 SERIES	HPSE4R	00002458	4
8	HS104N	STEP, 6' THREE TREAD, STRAIGHT	HS104N	HS104N	1
9	SBRACE	BRACE, FOLD OVER WITH TURNBUCKLE, STEEL, HPSFOB	HPSFOB	HPSFOB	12
10	BOLT, PACK	BOLT, FLANGE, 3/8-16 X 1", PACK (50)	HPS1916	HPS1916	3

REVISION HISTORY

VOLUME: Inch³	TOLERANCES	BUMPHREY	6/4/2013 DETAILED DATE: 4/4/2018	HYDRA POOLS
COLOR: NA HEAT TREAT: NA FINISH: NA TEXTURE:	XX ± .01 XXX ± .001 XXXX ± .0005	LAST REVISED BY:	LAST REVISED DATE: 4/4/2018	TITLE: LAYOUT, 14' X 28' RECTANGLE, 4' RADIUS, 6' DEEP, HS104N, LIGHT, 1084, 3-INLET, 700 SERIES
NA USUN OO	(a)			00018121 SCALE: 1:05 SIZE: 1:06 S





Area: 378.27ft ^2 Perimeter: 77.13ft

Volume = 11940 US gallons

NOTES:

- THESE ARE FINISHED DIMENSIONS READY FOR THE LINER.
- DIMENSIONS ARE FROM INSIDE POOL PANELS.
- ROPE AND FLOAT ASSEMBLY SHOULD BE INSTALLED IN ACCORDANCE WITH CURRENT

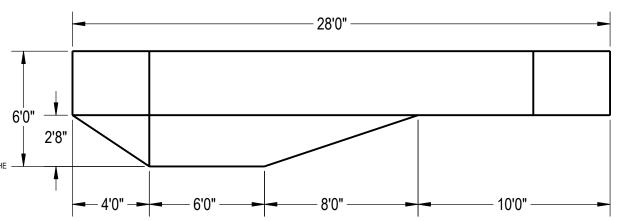
 ANSWARDS (ICC. DECULATIONS)
- HYDRA LINER TRACK FOR STEPS IS INSTALLED WITH THE BARB FACING THE RISER WALL ON THE STEP.

EXCAVATION NOTES:

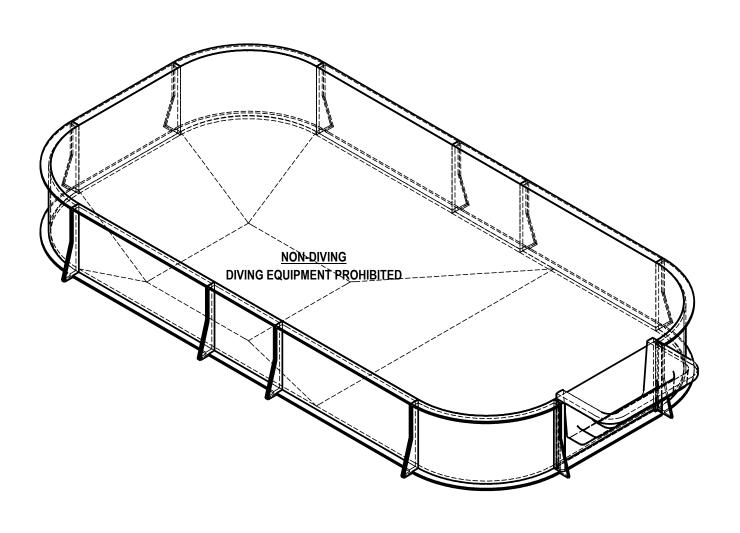
- ROUGH EXCAVATION SHOULD BE 2" DEEPER IN EACH INSTANCE.
- 6. SOIL TO HAVE MINIMUM BEARING CAPACITY OF 1500 PSF.
- LOCATE TOP OF POOL AT LEAST 6" ABOVE THE SURROUNDING LAND ELEVATION.
- SEE "OVER DIG DETAIL" FOR EXCAVATION AROUND POOL.
- 9. FILL VOIDS UNDER BASE OF PANELS AND TAMP WELL.
- BACK FILL WITH NON-EXPANSIVE MATERIAL.
- 11. FOLLOW ALL CURRENT ANSI / APSP / ICC GUIDELINES FOR RESIDENTIAL POOLS

IMPORTANT NOTES:

THIS DOCUMENT IS FOR ILLUSTRATIVE PURPOSES ONLY. THE DEALER OR CONTRACTOR WHO SELLS OR INSTALLS YOUR POOL IS AN INDEPENDENT CONTRACTOR AND IS NOT AN AGENT OF THE MANUFACTURER. THE CONSTRUCTION METHODS ILLUSTRATED HERE ARE SUGGESTIONS AND APPLY ONLY TO NORMAL GROUND CONDITIONS. THERE MAY BE ADDITIONAL PRECAUTIONS AND/OR METHODS OF CONSTRUCTION. PROPER INSTALLATION IS THE RESPONSIBILITY OF THE DEALER/BUILDER/CONTRACTOR.



NUMBER:	WEIGHT: lbs VOLUME: lnch³	TOLERANCES	DESIGNED BY: BUMPHREY DETAILED BY: JRITTENHOUSE	CREATION DATE: 6/4/2013 DETAILED DATE: 4/4/2018	HYDRA POOLS
	COLOR: NA HEAT TREAT: NA FINISH: NA TEXTURE:	XX ± .01 XXX ± .001 XXXX ± .0005 ANGULAR: X ± 0.5 THIRD ANGLE PROJECTION	LAST REVISED BY: rhouston MATERIAL:		LAYOUT, 14' X 28' RECTANGLE, 4' RADIUS, 6' DEEP, HS104N, LIGHT, 1084, 3-INLET, 700 SERIES
ENGINEERIN 0001	NA MWorking\00018				$\begin{array}{c c} \text{PART NUMBER:} & \text{\bf 00018121} & \begin{array}{c} \text{Scale:} \\ \text{\bf 1:60} \\ \text{SHET:} \\ \text{\bf 20F 3} \end{array} \end{array} \stackrel{\text{Size-}}{A}$



άč	WEIGHT: Ibs VOLUME: Inch³	DIIVIENSIONS ARE IN INCHES	DESIGNED BY: BUMPHREY DETAILED BY: JRITTENHOUSE	CREATION DATE: 6/4/2013 DETAILED DATE: 4/4/2018	HYDRA POOLS
S DRAWING NUMBER:	COLOR: NA HEAT TREAT: NA FINISH: NA TEXTURE:	XXX ± .001 XXXX ± .0005	LAST REVISED BY: rhouston MATERIAL:	LAST REVISED DATE: 4/4/2018	TITLE: LAYOUT, 14' X 28' RECTANGLE, 4' RADIUS, 6' DEEP, HS104N, LIGHT, 1084, 3-INLET, 700 SERIES
00018	NA Working\00018	○ □			PART NUMBER: 00018121 SCALE: 1.48 SHEET: 3.0F 3