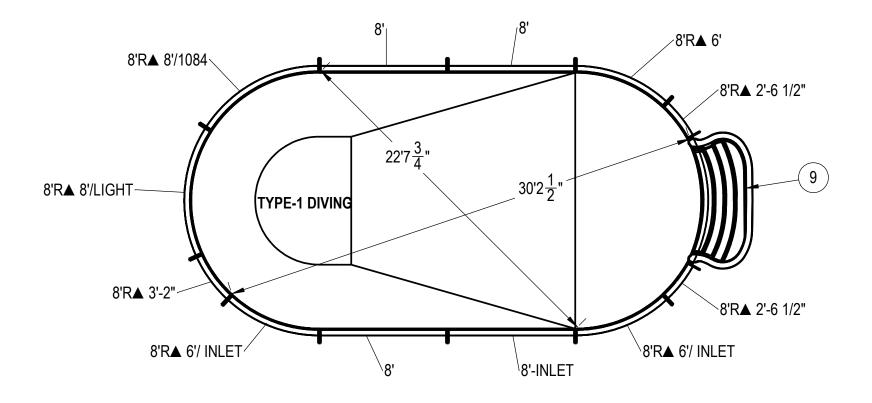
REVISION HISTORY

REV. DESCRIPTION DATE ECO BY



NOTES:

- 1. THESE ARE FINISHED DIMENSIONS READY FOR THE LINER.
- DIMENSIONS ARE FROM INSIDE POOL PANELS.
- ROPE AND FLOAT ASSEMBLY SHOULD BE INSTALLED IN ACCORDANCE WITH CURRENT ANSI/ASPS/ICC REGULATIONS
- 4. HYDRA LINER TRACK FOR STEPS IS INSTALLED WITH THE BARB FACING THE RISER WALL ON THE STEP.

EXCAVATION NOTES:

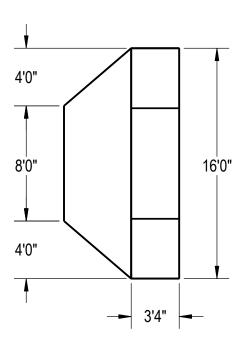
- 5. ROUGH EXCAVATION SHOULD BE 2" DEEPER IN EACH INSTANCE.
- 6. SOIL TO HAVE MINIMUM BEARING CAPACITY OF 1500 PSF.
- 7. LOCATE TOP OF POOL AT LEAST 6" ABOVE THE SURROUNDING LAND ELEVATION.
- 3. SEE "OVER DIG DETAIL" FOR EXCAVATION AROUND POOL.
- 9. FILL VOIDS UNDER BASE OF PANELS AND TAMP WELL.
- 10. BACK FILL WITH NON-EXPANSIVE MATERIAL.
- 11. FOLLOW ALL CURRENT ANSI / APSP / ICC GUIDELINES FOR RESIDENTIAL POOLS

IMPORTANT NOTES:

THIS DOCUMENT IS FOR ILLUSTRATIVE PURPOSES ONLY. THE DEALER OR CONTRACTOR WHO SELLS OR INSTALLS YOUR POOL IS AN INDEPENDENT CONTRACTOR AND IS NOT AN AGENT OF THE MANUFACTURER. THE CONSTRUCTION METHODS ILLUSTRATED HERE ARE SUGGESTIONS AND APPLY ONLY TO NORMAL GROUND CONDITIONS. THERE MAY BE ADDITIONAL PRECAUTIONS AND/OR METHODS OF CONSTRUCTION. PROPER INSTALLATION IS THE RESPONSIBILITY OF THE DEALER/BUILDER/CONTRACTOR.

	ITEM	FILE NAME	DESCRIPTION	CUSTOMER DRAWING#	VENDOR PART#	QTY.
[1	PANEL, STRAIGHT	PANEL, 8' LONG, 600 SERIES	HPSD108P	00000687	3
[2	PANEL, STRAIGHT	PANEL, 8' LONG, INLET, 600 SERIES	HPSD108I	00000699	1
[3	PANEL, RADIUS	PANEL, 8' RADIUS, 6' LONG, 600 SERIES	HPSD8R6	00001456	1
ſ	4	PANEL, RADIUS	PANEL, 8' RADIUS, 8' LONG, 1084, 600 SERIES	HPSD8R884	00000271	1
[5	PANEL, RADIUS	PANEL, 8' RADIUS, 6' LONG, INLET, 600 SERIES	HPS8R6I	00007672	2
[6	PANEL, RADIUS	PANEL, 8' RADIUS, 8' LONG, LIGHT, 600 SERIES	HPSD8R8L	00001463	1
[7	PANEL, RADIUS	PANEL, 8' RADIUS, 3'-2" LONG, 600 SERIES	HPSCR4	00006142	1
[8	PANEL, RADIUS	PANEL, 8' RADIUS, 2'-6 1\2" LONG, 600 SERIES	HPSCR3	00006135	2
[9	HS112N	STEP, 8' RADIUS, 4 TREAD	HS112N	HS112N	1
	10	SBRACE	BRACE, FOLD OVER WITH TURNBUCKLE, STEEL, HPSFOB	HPSFOB	HPSFOB	13
	11	BOLT, PACK	BOLT, FLANGE, 3/8-16 X 1", PACK (50)	HPS1916	HPS1916	3

	WEIGHT 244228.1 II VOLUME	OS ONLESS OTHERWISE SPECIFIED	DESIGNED BY: BUMPHREY	7/15/2013	HYDRA POOLS
άź	Inch³	TOLERANCES DECIMALS: X ± .1 XX ± .01	DETAILED BY: JRITTENHOUSE	DETAILED DATE: 4/5/2018	
RAWING NUMBER:	COLOR HEAT TR	XXX ± .001 XXXX ± .0005	LAST REVISED BY: rhouston	LAST REVISED DATE: 4/5/2018	TITLE: LAYOUT, 16' X 31'-11", OVAL, 8' DEEP, HS112N, LIGHT, 1084, 3-INLET, 600 SERIES
RAWING	FINISH	: ANGULAR: X ± 0.5	MATERIAL:		·
RINGD	TEXTUF	THIRD ANGLE PROJECTION			PART NUMBER: SCALE: SIZE:
ENGINEE	000182(00018207 1:72 A
	:\PDMWorking\0	0018207			



Area: 456.42ft ^2 Perimeter: 82.19ft

Volume = 17522 US gallons

NOTES:

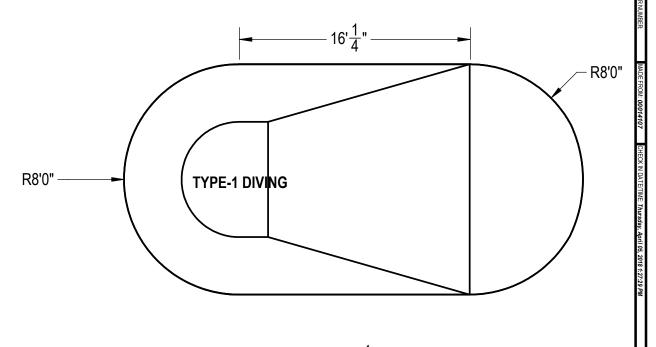
- THESE ARE FINISHED DIMENSIONS READY FOR THE LINER.
- 2. DIMENSIONS ARE FROM INSIDE POOL PANELS.
- ROPE AND FLOAT ASSEMBLY SHOULD BE INSTALLED IN ACCORDANCE WITH CURRENT ANSI/ASPS/ICC REGULATIONS
- HYDRA LINER TRACK FOR STEPS IS INSTALLED WITH THE BARB FACING THE RISER WALL ON THE STEP

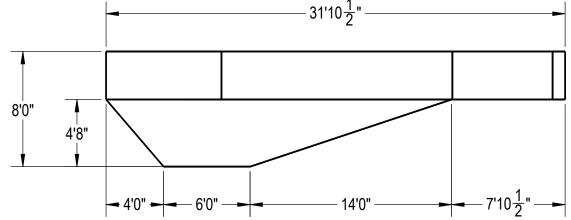
EXCAVATION NOTES:

- 5. ROUGH EXCAVATION SHOULD BE 2" DEEPER IN EACH INSTANCE.
- 6. SOIL TO HAVE MINIMUM BEARING CAPACITY OF 1500 PSF.
- 7. LOCATE TOP OF POOL AT LEAST 6" ABOVE THE SURROUNDING LAND ELEVATION.
- 8. SEE "OVER DIG DETAIL" FOR EXCAVATION AROUND POOL.
- FILL VOIDS UNDER BASE OF PANELS AND TAMP WELL.
- 10. BACK FILL WITH NON-EXPANSIVE MATERIAL.
- 11. FOLLOW ALL CURRENT ANSI / APSP / ICC GUIDELINES FOR RESIDENTIAL POOLS

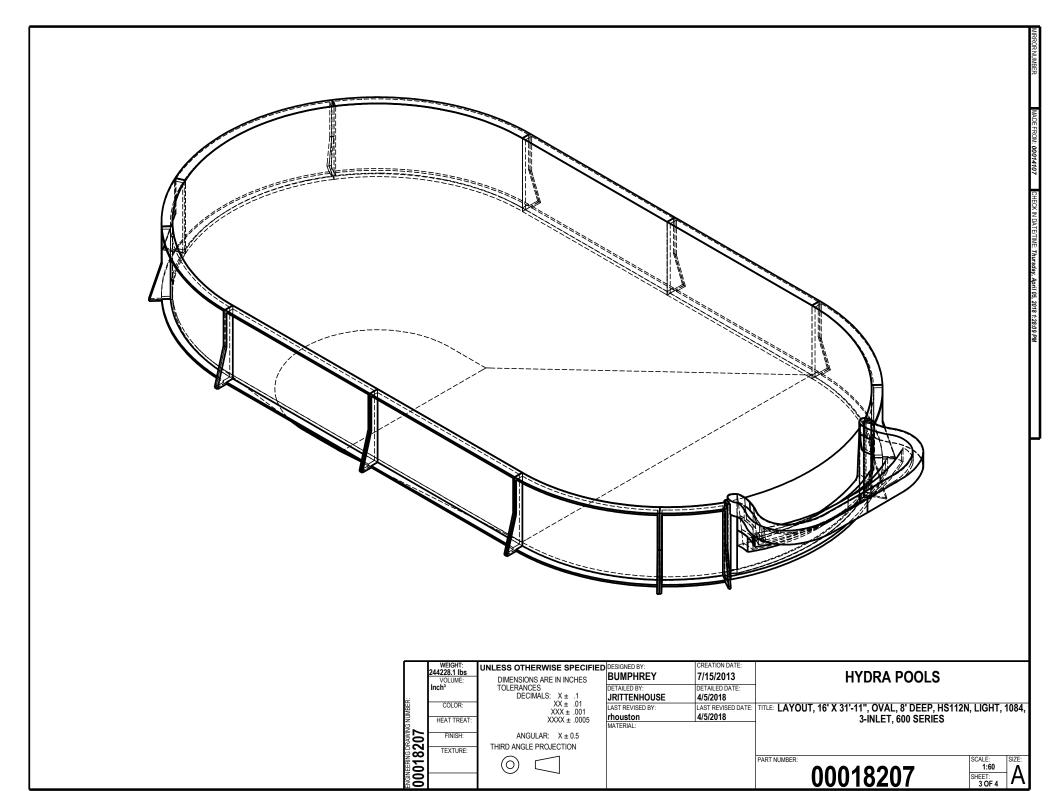
IMPORTANT NOTES:

THIS DOCUMENT IS FOR ILLUSTRATIVE PURPOSES ONLY. THE DEALER OR CONTRACTOR WHO SELLS OR INSTALLS YOUR POOL IS AN INDEPENDENT CONTRACTOR AND IS NOT AN AGENT OF THE MANUFACTURER. THE CONSTRUCTION METHODS ILLUSTRATED HERE ARE SUGGESTIONS AND APPLY ONLY TO NORMAL GROUND CONDITIONS. THERE MAY BE ADDITIONAL PRECAUTIONS AND/OR METHODS OF CONSTRUCTION. PROPER INSTALLATION IS THE RESPONSIBILITY OF THE DEALER/BUILDER/CONTRACTOR.

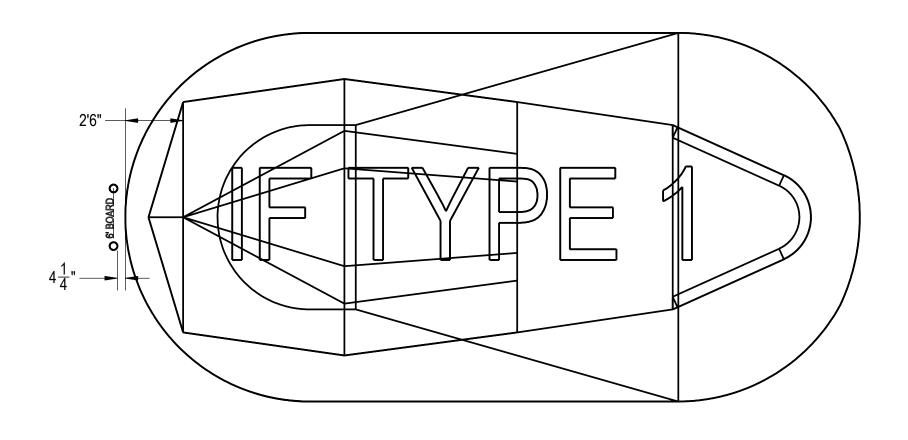




	WEIGHT: Ibs VOLUME: Inch³	DIVILIAGIONS AIXL IN INCI ILS	BUMPHREY	7/15/2013 DETAILED DATE:	HYDRA POOLS
άź		DECIMALS: X ± .1		4/5/2018	
JMBE	COLOR: NA	XXX ± .001	LAST REVISED BY: rhouston	LAST REVISED DATE: 4/5/2018	TITLE: LAYOUT, 16' X 31'-11", OVAL, 8' DEEP, HS112N, LIGHT, 1084,
WING NUMBER:	HEAT TREAT:		MATERIAL:	4/3/2010	3-INLET, 600 SERIES
		ANGULAR: X ± 0.5			
 	TEXTURE:	THIRD ANGLE PROJECTION			Table Table
8	NA	(0)			PART NUMBER: SCALE: SIZE: 1:128
ENGINEERING DRA 000182)			00018207 1:128 A
C:\PI	0MWorking\000182	207		•	



SHEET: 3 OF 4



WEIGHT: UNLESS OTHERWISE SPECIFIED DESIGNED BY: CREATION DATE: 7/15/2013 HYDRA POOLS	
Inch ^a TOLERANCES DECIMALS: X ± .1 JRITTENHOUSE 4/5/2018	
COLOR: XX ± .01 XX + .001 AST REVISED BY: LAST REVISED DATE: TITLE: LAYOUT, 16' X 31'-11", OVAL, 8' DEEP, HS1	12N, LIGHT, 1084,
COLOR: HEAT TREAT: ANGULAR: X ± 0.5 SECTION ANGULAR: X ± 0.5 SECTI	
FINISH: ANGULAR: X ± 0.5	
TEXTURE: PART NUMBER:	ISCALE: ISIZE:
	1:60 A
00018207	SHEET:
C:PDM/working\00018207	4014